

## The Potential for Production of Bioethanol and Bioplastics from Potato Starch in Colombia

## Carlos Ariel Cardona<sup>1,2\*</sup> • Carlos Eduardo Orrego<sup>1,2</sup> • Isabel Cristina Paz<sup>1</sup>

<sup>1</sup> Research Group in Chemical, Catalytic and Biotechnological Processes, Universidad Nacional de Colombia Sede Manizales, Campus la Nubia – Portería alta, Plantas Piloto de Biotecnología y Agroindustria, Postal code 127, Manizales, Colombia

<sup>2</sup> Research group in Foods and Fruits, Universidad Nacional de Colombia Sede Manizales, Campus la Nubia – Portería alta, Plantas Piloto de Biotecnología y Agroindustria, Postal code 127, Manizales, Colombia

Corresponding author: \* ccardonaal@unal.edu.co

## ABSTRACT

Potato is an important product in Colombian agriculture. About 10% of total production is lost due to partial damages incurred during the processes of harvest, storage and transport, and to imperfections in form, color and size, which are undesirable for the food industry and fresh consumption in the market. On the other hand, the production costs of this crop have been increasing in recent years. The exploitation of remnants of potato crops for the production of bioethanol and bioplastics is therefore a viable solution to address these problems. In this review we assess the situation of potato crop in Colombia, the perspectives of bioethanol as a high-impact product for the economy of our country, and the advantages that potato starch offers in the production of alcohol and other materials, such as bioplastics.

Keywords: bioprocess, films, hydrolysis, fermentable sugars, permeability

## CONTENTS

INTRODUCTION	102
POTATO CROP IN COLOMBIA	
BIOETHANOL PRODUCTION FROM POTATO STARCH	
Bioethanol	
Feedstocks for ethanol production	
Ethanol production from potato in the world	
Ethanol production in Colombia	107
Use of potato as feedstock to produce ethanol	108
Ethanol production from potato in Colombia	
BIOPLASTICS PRODUCTION FROM POTATO STARCH	
Starch	109
Biodegradable plastics in the world	109
Plastification and gelatinization	
Advantages and drawbacks of starch films	
Plasticizers	
Modified starches	
Plastics and bioplastics in Colombia	
Properties of starch films	
Surface morphology with AFM	
CONCLUDING REMARKS	
ACKNOWLEDGEMENTS	
REFERENCES	

### INTRODUCTION

Starch is the primary energy source of cereal grains and tubers. This polysaccharide has been used for a long time in the production of paper, corrugated board, adhesives, binders and in many processed foods. The use of starch as an ingredient requires that its functional properties match a particular application.

Nowadays, there is great interest in the utilization of starch as a renewable resource in the production of ethanol and plastics. It has been found that starch constitutes a rich resource of fermentable sugars to produce fuel ethanol (Sánchez and Cardona 2008). On the other hand, starch-based plastics have found uses in a variety of ways, such as packing materials, mulch films, and single use articles. The abundance, low cost, easy modification, and renewability of starch have made it an attractive industrial material.

Although corn and cassava are the predominant commercial sources of starch, the high content of this material in potatoes and the actual status of the potato industry in Colombia, have made this tuber a potential raw material of starch in the production of bioethanol and bioplastics in the country.

Bioethanol (ethanol used as fuel) is considered a real

solution to oil and environmental problems. Bioethanol production from potatoes is based on the use of waste potatoes. Waste potatoes are produced in different countries as by-products in potato cultivation. At present, waste potatoes are used as fuel ethanol feedstock in countries like Finland, Austria, USA and China (Vincent 1999; Gapes 2000; Liimatainen *et al.* 2004; Schwartz 2008).

Bioplastics are plastics manufactured from renewable vegetable resources. Among all vegetables, potato starch has several advantages for the production of bioplastics. Potato starch is grown all over the world. Bioplastics are not only a type of high value products from starch, but also constitute promising market for sustainable agriculture and urban waste reduction.

In addition, the spirits industry uses cereal grains as raw material for alcohol production from starch. Other types of starch are available from potatoes of all kinds. Johann Joachim Becher developed a method of producing spirits from potatoes in 1669, but it was not until 1798 that the first instructions for "A practical new way of distilling vodka from potatoes" were published (Pochlebkin 1992).

It is important to note that potato productivity is higher in tropical and subtropical countries due to the possibility of having more than one harvest per year. Additionally, the disposal and use of considerable quantity of potato residues are a problem to be solved. For this reason, in this work, the production of bioethanol and bioplastics from potato starch in Colombia is analyzed.

### POTATO CROP IN COLOMBIA

Potato is a product that plays an important role in Colombian nutrition due to the historical and cultural features of the region. About 90,000 families are linked with direct exploitation of this crop. It is estimated that, in the entire country, potato crop provides about 84,200 direct jobs (Arias 2008), in addition to other jobs related to distribution, packing, equipments, seed production, processing and commercialization. Furthermore, the potato crop uses most of the services of terrestrial transport, given that more than two million tons are produced per year (Espinal *et al.* 2006).

Data from 2004 reveal that the potato crop in Colombia occupied the fifth position in the national agricultural production with 2.8 million tons. It was the ninth crop in extension with 161,873 ha and the sixth in production value. In constant terms, the production increased at a rate of 0.6% in 1992 and 2004. Colombia occupied position number 18 among the potato producers in the world, even though its participation was very low (0.9%) (Espinal *et al.* 2006).

In Colombia, potato production is well distributed into 14 states or regions (Herrera 2006; CIP 2007). The main producers are in the center and south of the country, which concentrate nearly 80% of production (**Fig. 1**) and 80% of cultivated surface (**Fig. 2**). Commercial production is carried out in zones between 2,000 and 3,000 meters above sea level (m.a.s.l). Ninety percent of production is realized in hillside territories, and 10% in mechanized plane grounds. The sowing time is determined by climatic conditions, especially by rains and temperature changes in the night in Colombia. In general, two harvests of potato are obtained in one year, but depending of the altitude and other microclimatic conditions, the production is continuous all the year in the country.

The guild of potato producers in Colombia is classified into three groups: small, medium and big producers. The categories differ only in cropping technology and farm size. As is shown in **Table 1**, the major production of potato is in small properties. The small producers have limited access to technology and limited financial resources, and as a result the yield per sowed hectare varies throughout the country. Production oscillates between 8.4 ton/ha (South) and 28.9 ton/ha (North east). However, Colombia is the second producer of potatoes in the Andean Community (**Fig. 3**).

It is calculated that in Colombia, 8% of national production is destined to industrial processing (**Fig. 4**). Of this per-

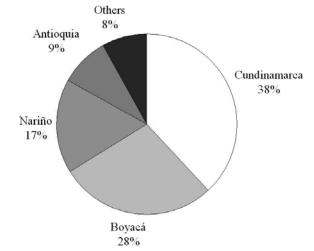


Fig. 1 Contributions of Colombian departments in the national potato production.



Fig. 2 Main areas of potato production in Colombia.

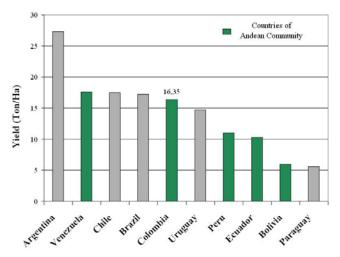


Fig. 3 Production yield of potato in Colombia and others countries in Latin America.

Table 1 Classification of potato producers in Colombia.

Producers	Sow area	Crops features	National cultivators	National production
	(ha)		(%)	(%)
Small	Less than 3	Land is not suitable for mechanization. Simple technology	90	45
Medium	3 to 10	Semitechnified process	7	35
Big	More than 10	Technified process	3	20

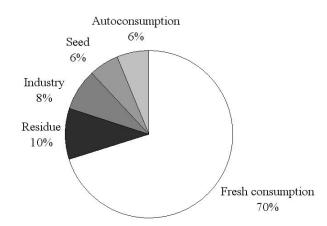


Fig. 4 Destination of annual potato production in Colombia.

centage, 80% is used to produce fried potatoes snacks. The remaining 20% is used mainly in the manufacture of frozen precooked potatoes, while a minimum quantity is utilized in the generation of dehydrated potatoes, flour and starch. On the other hand, 10% of total potato production is rejected due to form and quality restrictions imposed by the food industry and fresh consumption (Espinal *et al.* 2005).

According to statistical analysis, an excess of production about 1% exists in Colombia. This guarantees the selfsufficiency of the country in the supply of potato that it consumes, and in the exportation of the small surplus. During the period between 1991 and 2004, the potato export was 1% of total production, while the incoming imports did not overcome 0.1%.

In absolute terms, the production and consumption of potato in Colombia have been increasing; however, the market for this product has lost dynamism in the last decade. This situation is attributed to the increasing consumption of substitute products, mainly of wheat derivates (pasta) and other market reasons.

# BIOETHANOL PRODUCTION FROM POTATO STARCH

#### **Bioethanol**

Ethanol is a compound used as fuel for internal combustion engines, either alone or as an additive to gasoline. It can be blended with gasoline in varying quantities to reduce the consumption of petroleum fuels and to diminish air pollution. Ethanol has a higher oxygen content which implies that a small amount is required as an additive. The increased percentage of oxygen allows for better oxidation of gasoline hydrocarbons, with the consequent reduction in the emission of carbon monoxide and other toxic pollution from the tailpipes of vehicles, making the air cleaner. Its use as a fuel has been given much attention mostly because of its possible environmental and long-term economical advantages over fossil fuel. Ethanol can be obtained synthetically from petroleum feedstock. It can also be obtained via ethene or acetylene, from calcium carbide, coal, oil gas, and other sources. On the other hand, ethanol can be easily obtained from sugar or starch in crops and other agricultural products by fermentation. For this reason, it is considered a renewable resource, and is referred to, in this instance, as bioethanol. Bioethanol can be produced from different natural feedstocks. Scientists are working on cheaper ways of making ethanol by using all parts of plants and trees. Furthermore, wastes from food or beverage processes are used as the feedstock at some ethanol plants. These feedstocks include potato wastes, cheese whey, rice straw, sawdust, urban wastes (Wang et al. 2008), paper mill wastes, yard clippings, seaweed, surplus food crops, even bread residues (Ebrahimi et al. 2008) and other cellulose waste.

#### Feedstocks for ethanol production

In general, bioethanol can be obtained from three groups of feedstocks: raw materials containing fermentable sugars, polysaccharides that can be hydrolyzed to obtain sugars convertible into ethanol, and lignocellulosic biomass.

Feedstocks containing fermentable sugars. The materials containing fermentable sugars most frequently used to produce ethanol around the world are sugarcane and sugar beets, because they are rich in sucrose. The sugar cane to produce ethanol is used in form of cane juice or cane molasses (by-product of sugar mills). These materials are the most important feedstocks used in tropical and subtropical countries. The sugar beet is used in the form of beet molasses and is the most utilized in European countries (Cardona and Sánchez 2007). Table 2 shows some countries where these materials are used as feedstock to produce ethanol. Additionally, sweet sorghum has become a prospective raw material in countries, such as Australia (Nguyen and Prince 1996) and China (Gnansounou et al. 2005) because juice with a high sucrose content can be extracted from its stalks. Additionally, its grains contain a high amount of starch and its bagasse can be an important source of lingocellulosic biomass (Winner Network 2002)

The conversion of sucrose into ethanol is easier compared to starchy materials and lignocellulosic biomass because previous hydrolysis of the feedstock is not required since this disaccharide can be broken down by the microorganisms. Moreover, the conditioning of the cane juice or molasses favors the hydrolysis of sucrose (Cardona and Sánchez 2007). The microorganisms more widely used in industrial ethanol production are the yeast *Saccharomyces cerevisiae*, the bacterias *Zymomonas mobilis* and *Scherichia coli*. In the **Table 3**, a resume of advantages and disadvantages of these microorganisms is presented.

 Table 2 Utilization of feedstocks containing fermentable sugars in some countries.

Feedstock	Country	Production based on feedstock	Reference
Sugar cane juice	Brazil	79%	Wilkie et al. 2000
	Colombia	Main feedstock	Sánchez and Cardona 2008
Sugar cane molasses	Brazil	11%	Wilkie et al. 2000
	India	Main feedstock	Ghosh and Ghose 2003
	Thailand	Main feedstock	Thu Lan et al. 2008
Sugar beet	France	One of main feedstocks	Poitrat 1999

Table 3 Employed microorganisms in the production of ethanol by fermentation from sugars.

Mircoorganism	Advantages	Disadvantages
Yeast Saccharomyces cerevisiae Bacteria	Capability to hydrolyze cane sucrose into glucose and fructose.	Aeration is an important factor for growth and ethanol production
Bacieria Zymomonas mobilis	Low energy efficiency resulting in a higher ethanol yield (up to 97% of theoretical maximum) (Sánchez and Cardona 2008).	Range of fermentable substrates is narrow (glucose, fructose and sucrose) (Claassen <i>et al.</i> 1999). During the fermentation of sugar cane syrup and other sucrose based media, polysaccharides as levan increase the viscosity of fermentation broth. Sorbitol decreases the efficiency of the
Escherichia coli	Ability to ferment many different types of sugars especilly pentoses. No requirements for complex growth factors (Lefebvre <i>et al.</i> 2008).	conversion of sucrose into ethanol (Lee and Huang 2000). Narrow and neutral pH growth range, less hardy cultures compared to yeast, biotoxicity, negative public perceptions regarding the danger of <i>E. coli</i> strains (Lefebvre <i>et al.</i> 2008).

Starch as a polysaccharide that can be hydrolyzed to obtain sugars. Starch is a high yield feedstock for ethanol production. To produce ethanol from starch, it is necessary to break down the chains of this carbohydrate to obtain glucose syrup, which can be converted into ethanol by yeasts. Traditionally, the break down process, named hydrolysis, was done with acids. At present, enzymes are used, due to their specificity, inherent mild reaction conditions and the absence of secondary reactions. The amylases, such us  $\alpha$ amylase, are the enzymes generally used for this first step of hydrolysis of the starch suspensions. It is obtained from thermoresistant bacteria, like Bacillus licheniformis or from engineered strains of Escherichia coli or Bacillus subtilis. Corn and wheat starch are the feedstock most utilized for ethanol production in North America and Europe. In tropical countries, other starchy crops, such as tubers (e.g. cassava), are used for the commercial production of fuel ethanol (Cardona and Sánchez 2007).

Corn is milled to extract starch. This starch is enzymetically treated for obtaining glucose syrup which is then fermented into ethanol. The two types of corn milling used in the industry are wet and dry. During the wet-milling process, corn grain is separated into its components. The produced starch is converted into ethanol and the remaining components, such as corn oil, animal feed, and starch, are sold as co-products. At dry-milling plants, grains are not fractionated. All their nutrients are fed to the process and they are concentrated during the distillation as a co-product utilized for the animal feed. In general, the other steps of process are the same for both technologies. Fermentation is performed using *S. cerevisiae. Z. mobilis* also has been researched for ethanol production from dry-milled corn starch (Krishnan *et al.* 1999).

Wheat is used as feedstock to produce bioethanol in some countries, like France (Sánchez and Cardona 2008) and Australia (Moghtaderi *et al.* 2006). Studies carried out in England show that wheat could compete with conventional fermentation feedstocks, such as sugar and starch derivates, in terms of profitability to produce many chemical products, including bioethanol (Koutinas *et al.* 2004). The process with wheat is similar to that of corn, and some efforts have been directed to optimizing fermentation conditions (Wang *et al.* 1999; Soni *et al.* 2003).

Cassava represents another important alternative source of starch. Cassava has gained interest due to its availability in tropical countries. The tuber is one of the top ten important tropical crops. Ethanol production from cassava can be accomplished using either the whole cassava tuber or the starch extracted from the tuber. Starch extraction can be carried out through a high-yield, large-volume industrialized process or by a traditional process for small- and mid-scale plants (Sánchez and Cardona 2008). The production of cassava with high starch content (85–90% dry matter) is relatively simple. The hydrolysis of cassava flour has been proposed for the production of glucose (López-Ulibarri and Hall 1997), considering that cassava flour production is more simple and economic than cassava starch production. However, it is considered that cassava ethanol could have better economic indicators if the whole tuber is used as feedstock, especially when small producers are involved. Fuel ethanol production from whole cassava is equivalent to ethanol production from corn using dry-milling technology.

Another crop for fuel ethanol production is the sweet sorghum, which produces grains with high starch content, stalks with high sucrose content and leaves and bagasse with high lignocellulosic content. This crop can be cultivated in both temperate and tropical countries and requires only one third of the water needed for cane cropping and half of the water required by corn (Winner Network 2002).

Bioethanol can be produced from rye, barley, triticale (Wang *et al.* 1997), and sorghum (Zhan *et al.* 2003). In addition, the production of ethanol from bananas and banana wastes (Hammond *et al.* 1996), and from sago palm (Abd-Aziz 2002) has been suggested.

Lignocellulosic materials. Lignocellulosic biomass is a complex comprised of several polysaccharides. This complex is the most abundant biopolymer in the Earth and comprises about 50% of world biomass. Its annual production was estimated between 10 and 50 billion tons (Ĉlaassen et al. 1999). Many lignocellulosic materials have been proposed and tested for bioethanol production. According to Sánchez and Cardona (2008), the lignocellulosic materials for fuel production can generally be divided in six main groups: crop residues, hardwood, softwood, cellulose wastes, herbaceous biomass and municipal solid wastes (MSW). The crop residues that have been tested include, cane bagasse, wheat straw, rice straw, rice hulls, barley straw, sweet sorghum bagasse, olive stones and pulp. Among the hardwoods are aspen and poplar, and among softwoods are pine and spruce. The cellulose wastes tested are newsprint, waste office paper and recycled paper sludge. Among herbaceous biomass used are alfalfa hay, switchgrass, reed canary grass, coastal Bermuda grass and Timothy grass.

Lignocellulosic biomass is regarded as the most promising feedstock because of its great availability, non food competition and low cost. However, the main limiting factor of this alternative is the pretreatment step of the feedstock. Due to the structure of the lignocellulosic complex, two of the main polymers of the biomass should be broken down into fermentable sugars to be converted into ethanol or other valuable products. Overall, fuel ethanol production from lignocellulosic biomass includes five main steps: biomass pretreatment, cellulose hydrolysis, fermentation of hexoses, separation and effluent treatment.

The solution obtained from the degraded cellulose and hemicellulose fractions consists mainly of hexoses and pentoses. *Saccharomyces cerevisiae* and *Zymomonas mobilis* do not metabolize pentoses, which may constitute 8-28% of the raw material. Strains of recombinant *Escherichia coli*, such as KO11, have been developed in order to ferment pentoses with high yield and productivity of ethanol (Von Sivers *et al.* 1994). Recently, one method was patented for producing fuel-grade ethanol from cellulosic biomass using

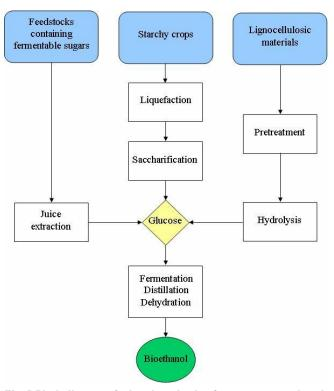


Fig. 5 Block diagram of ethanol production from sugars, starch and lignocellulosic materials.

*E. coli* FBR5. This strain can ferment and grow on both pentose and hexose sugars, and is resistant to ethanol and furfural. This last compound is one major inhibitory toxin produced during the dilute-acid pretreatment employed to release usable sugars from the hemicellulose (Lefebvre *et al.* 2008).

The process for obtaining ethanol from lignocellulosic materials is complex and costly and is still currently in the research and development stage. In recent years, pilot plants have proven the technical feasibility. Several North American companies have considered building factories that would convert cellulose from organic plant wastes into ethanol, but the large-scale commercial production has still not been implemented.

However, many lignocellulosic materials are by-products of agricultural activities, industrial residues or domestic wastes, and offer large possibilities for the production of bioethanol as renewable fuel. In countries where the cultivation of energy crops is difficult, lignocellulosic materials could be an attractive option for the production of bioethanol. **Fig. 5** summarizes the processes involved in ethanol production from the three different types of feedstocks.

#### Ethanol production from potato in the world

Due to high content of starch in potato and to the high production of this tuber in some countries, the use of this product as feedstock to produce bioethanol is an alternative that has been proposed in some places of the world. However, there is not much available information related to the process, and only in a few regions some investigations have been initiated, and the operation started.

To avoid a conflict between the demand of potato for food and for alcohol, the bioethanol production from this crop is based on the utilization of waste potatoes. For example, in Finland one plant uses 1.5 million kg of waste potatoes per year, produced from 5 to 20% of crops as by-products in potato cultivation, as feedstock to obtain ethanol (Liimatainen *et al.* 2004).

In bioethanol production, firstly the potato is ground into small particles and then is heated. The pH is adjusted between 4.2 and 4.5. This slurry is treated with enzymes for starch hydrolysis. Starch is initially reduced to dextrins (liquefaction) and the mash is cooled and treated with a second enzyme to reduce the dextrines to sugar (saccharification). After the sugars are obtained, they undergo fermentation to obtain the ethanol by means of microorganisms such as *Saccharomyces cerevisiae*. The alcohol is distilled and dehydrated (Liimatainen *et al.* 2004). In addition, the byproducts are further processed to reduce the water content and are sold as animal feed. **Fig. 6** is a general flowsheet of bioethanol process production from potato.

On the other hand, in some countries, like Canada, large volumes of starchy feedstock consisting of potato waste formed from processing plants offer an important renewable biomass resource to produce bioethanol. For example, 44.000 tons (dry weight) of processing waste per year from all the processors of the potato region of New Brunswick are potentially convertible by fermentation into 4–5 million liters of ethanol (Kettle 2008). The J. R. Simplot Company has fermented potato waste into fuel grade ethanol at two plants in Idaho for many years. These plants are small, and their design is similar to that of sweet potatoes ethanol plants. However, potato wastes contain less fiber, which would likely necessitate the use of less enzymes quantity (Warren 2008).

In general, the ethanol yield is a function of the starch content of the feedstock used in ethanol production. Depending on the potatoes varieties, starch contents can vary from 11.2% to over 19.3% (Liimatainen *et al.* 2004). For this reason, alcohol yields vary significantly between zones. For example, in Finland, among ten potato varieties analyzed, the highest alcohol yield was 0.095 kg/kg, and the lowest yield was 0.065 kg/kg. The average alcohol yield was 0.076 kg/kg (Liimatainen *et al.* 2004). On the other hand, the yield is greater for potatoes that are processed with peel. The varieties of potato having very high content of dry matter appear most desirable for ethanol fermentation, since less fresh sweet potato is needed for a fixed amount of ethanol production (Wu and Bagby 1987).

If the yield of ethanol production from different crops is

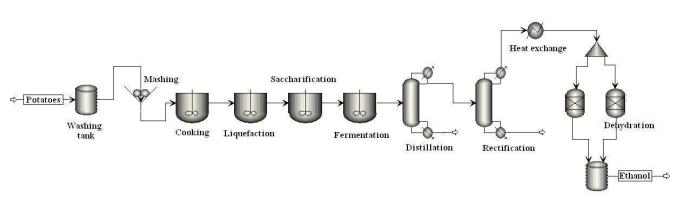


Fig. 6 General flowsheet for bioethanol production from potato.

Table 4 Yield of	ethanol from	different starc	w materials
	cultanoi non	i unificient stare	IV matchais.

	Dry matter	Ethanol yield	Reference
	(%)	(L/kg dry mass)	
Barley	88.7	0.41	Kim and Dale 2004
Barley straw	81.0	0.31	
Corn	86.2	0.46	
Corn storver	78.5	0.29	
Oat	89.1	0.41	
Oat straw	90.1	0.26	
Rice	88.6	0.48	
Rice straw	88.0	0.28	
Sorghum	89.0	0.44	
Sorghum straw	88.0	0.27	
Wheat	89.1	0.40	
Whear straw	90.1	0.29	
Sugarcane	26.0	0.50	
Baggase	71.0	0.28	
Potato	24.7	0.34 (0.083*)	Del Valle 2008;
Potato waste		(0.042*)	Warren 2008

\* wet base

compared, potato yields the less (**Table 4**). However, the potato commonly used for ethanol production comes from remnants of crops, which practically is considered a residue. Comparison of these yields with the ones obtained with other starchy residues show higher quantity of ethanol per kilogram of dry material. **Table 5** summarizes some data reported in literature for yield of ethanol production from the potato crop.

In the commercial processes, the starch is hydrolyzed to glucose by thermophilic enzymes. Commercial amylases (frequently produced by Aspergillus species) are used for liquefaction and saccharification of starch and represent a significant expense in the production of fuel alcohol from starchy materials. Some studies have been carried out to on the elimination of enzymatic liquefaction and saccharification steps by using symbiotic coculture of amylolytic and sugar fermenting organisms. For example, Abouzied and Reddy (1986, 1987) studied the elimination of enzyme hydrolysis step in order to reduce some operation cost of the ethanol production process. They proposed and analyzed a single-step process for enhanced fermentation of unhydrolyzed potato starch to ethanol using a coculture of Saccharomycopsis fibuligera, Lipomyces kononenkoae, or Aspergillus niger, which hydrolyze starch to glucose, and Saccahromyces cerevisiae, which ferments glucose to ethanol. The results of the investigation show that the efficiency of starch conversion to ethanol could be more than 90% of the theoretical maximum. Thus, the use of this combination of organisms allows elimination of the enzymatic starch hydrolysis step, which could improve the economy of starch fermentation to ethanol.

Likewise, ethanologenic strains of *Escherichia coli* have been developed which can express thermostable enzymes for starch saccharification. These enzymes can be harvested within cells at the end of fermentation and liberated by heating to the temperature at which they exhibit maximal activity (60-70°C). Organisms such as these could be used to supply enzymes for yeast-based fermentations while producing ethanol as a co-product (Guimaraes *et al.* 1992). Other studies have investigated genetic approaches to simplify the hydrolysis process by the addition of starch degrading genes to *Saccharomyces cerevisiae* (Ruohonen *et al.* 1991). Also, strains of recombinant *Zymomonas mobilis*, such as 8b and AX101, have been developed to converting effectively the sucrose, fructose and glucose contained in

pretreated sweet potato (Karim and Han 2007).

#### Ethanol production in Colombia

Although Colombia is a country with oil reserves, these are being depleted. For this reason, and due to environmental considerations, Colombia has decided to replace part of the fossil fuels with alternative energy resources. The production and use of liquid biofuels (bioethanol and biodiesel) is a strategy adopted by the Colombian goverment to decrease the oil dependence and reduce the polluting gases released by the transportation sector in the country's cities. Moreover, it is expected that the implementation of biofuels programs will allow for the development of the rural sector (Quintero *et al.* 2008).

Ethanol production and use as fuel recently started in Colombia. The Congress of Colombia issued the Law 693 of 2001 (named E10 Program), where it is established that gasoline used in urban centers with more than 500.000 habitants should be oxygenated with 10% of ethanol (gasohol). Thus, in November 2005, the gasohol use started in the capital of Colombia, Bogotá, and in the centre of country in February 2006. Eventually, the use of ethanol-gasoline blends will be extended to the whole nation.

The amount of fuel ethanol required for zones where the Law is being implemented is about 1,200.000 L/day. The expansion of the program to the rest of the country will require a total ethanol production of almost 2,500.000 L/day. If Colombia becomes an ethanol exporting country, it is estimated that 3,800.000 L/day of bioethanol should be produced to meet the national demand and export the surplus (Quintero *et al.* 2008).

The implementation of the E10 programs depends on technological limitation and availability of the feedstock. For this reason, in Colombia the bioethanol production started using sugar cane as feedstock (**Table 6**), and currently the viability to use other feedstocks is being investigated.

Investigations of Colombian Agricultural and Rural Development Department presented information about the annual yield of ethanol per hectare of crop and energetic efficiency for different analyzed feedstocks (Arias 2007). **Table 7** indicates that the crop most suitable for ethanol production, according to yield, is sugar cane, followed by

Table 6 Plants producing ethanol in Colombia.

Investors	Installed capacity	Consumption of	Planted area
	(L/year)	feedstock	(ha)
		(ton/year)	
Incauca	97.200.000	97.690	10.781
Providencia	81.000.000	81.408	8.984
Manuelita	81.000.000	81.408	8.984
Mayagüez	48.600.000	48.845	5.390
Risarald a	32.400.000	32.563	3.593

Actually, plants operate at 86% of their installed capacity, and use sugar cane as feedstock.

Table 7	Profits	1n	agricultural	10	hs.

Crop	Annual yield	Jobs Agric + Ind/	Energetic efficiency	
	(L/ha)	ha year	(Energy produced/	
			Energy consumed)	
Sugar cane	9.000	0.18	8.3	
Cassava	4.500	0.60	1.2	
Sugar beet	5.000	0.65	1.5	
Sugar sorghum	4.400	0.20	2.9	
Corn	3.200	0.41	1.7	

Table 5 Process data for ethanol production from potato.

		Reference	
Yield of crop	9350 L ethanol/ha	Wu and Bagby 1987	
Ethanol yield for the global process	0.0746 kgethanol/kgpotato with peel	González and Molina 2006	
Max. ethanol concentration (industrial scale)	7-8% (v/v)	Araya 1998	

Table 8 Producer plants	s of ethanol in feasibility.
-------------------------	------------------------------

Investors	Feedstock	Installed capacity (L/year)	Consumption of feedstock (ton/year)	Planted area (ha)
Petrotesting	Fresh cassava	6.800.000	36.757	1.470
Ingenio Sincarare	Fresh cassava	9.345.000	51.000	2.040
	Sugar cane	16.000.000	27.397	2.000
Finagro - MADR	Fresh cassava	34.000.000	209.877	8.395

sugar beet and cassava. Given the existence of abundant cassava crops in the country, and the location of new producer plants of ethanol, the installation of new plants that use as feedstock fresh cassava has been started (**Table 8**).

However, it is feared that demand of agricultural products for fuels may eventually be higher than the food demand, resulting in a shortage in alimentary sector. When the competition for both uses exists, the price of agricultural products can be unexpectedly increased. For this reason, other alternative feedstocks that allow the release of the agricultural products for food are searched.

#### Use of potato as feedstock to produce ethanol

In Colombia, the profitability of potato crop has diminished in recent years. The costs of this crop have increased due to many factors such as:

- Increase of the price for some inputs,
- Introduction of more demanding varieties to manage in the plagues and diseases,
- Insufficient technical assistance, which causes an excessive use of fertilizers, fungicides, pesticides, herbicides and other inputs,
- Lack of technology and infrastructure to implement irrigation systems,
- Deficiency of technology and infrastructure for storage,
- High dependency on an intermediary for commercialization of product,
- Deficiency in systems of marketing and merchandising, and
- Little added value of the product.

In an attempt to alleviate these problems, the state and private entities stepped in to improve the commercialization channels for supplying fertilizers, fungicides and adhesives and to minimize the number of intermediaries and lower inputs prices. Likewise, the technical training of farmers on the cultivation process, use of certified seeds, control of plagues and diseases, and harvest, was established. Some public and private entities, like Universidad Nacional de Colombia, Colombian Corporation of Agriculture Research (CORPOICA) and Colombian Agriculture Department advanced projects aimed at the production and multiplication of certified seeds, with which the actual yields could be doubled, from 16 or 20 ton/ha to about 35 or 40 ton/ha (Espinal *et al.* 2006).

On the other hand, except for some potato varieties produced in Colombia, most potato varieties contain high levels of reducer sugars, low percentage of dry material, and undesirable color of pulp and peel for the industrial processing of foods. However, the processing food companies reject potato for quality defects, in the order of form, use of second packing, deep holes, cuts, turn green and size, among others. It is estimated that on the average 10% of reaped potato is rejected for cuts produced by spade during the harvest. According to data of 1998, net exploitation level of potato in the food industry (chips and French fries) was between 36 and 45%, depending on the species used. For each kilogram of potato to be processed, the final product weighs at the most 450 grams, and the remainder constitutes wastes (water, solid residues, peel, etc.) (Espinal et al. 2005). For these reasons, the exploitation of this potential waste of potato varieties produced in the country has motivated its use in several industrial applications (Del Valle 2008). Then, among other options, the development of technologies for the processing of potato was proposed to use it as feedstock in ethanol production. In Colombia, the process of obtaining ethanol from potato is established as an alternative in which inappropriate species for the food industry and production remnants are used to find solution to an environmental, economic and social problem.

#### Ethanol production from potato in Colombia

In Colombia, as other countries, part of potato crop production is not consumed in its totality by the food processor industry and customers of the fresh product. It is due to factors previously described, which in brief are: partial damage by plagues, poor harvest practices, damages incurred during processes of storage and transfer to storing centers or markets, and imperfections in form, color and size. It is estimated that these losses correspond to more than 10% of production. Such remnants are generally destined for selfconsumption by most poor families of farmers, for animal food, and in the worst case, are rejected.

As an alternative to this economic and environmental problem, the exploitation of remnants of potato crops was established for the generation of an added value product, such as alcohol. Due to its starch content, this tuber is considered a potential source of polysaccharides, and as feedstock for obtaining ethanol in Colombia. **Table 9** gives the average composition of potatoes in Colombia reported by Del Valle (2008).

Potato production in Colombia is about 2.8 million of tons per year in a planted area approximately of 160.000 ha. More than 10% of this production is discriminated due to consumption specifications for food showing that, almost 280,000 ton of potato could be used as feedstock for ethanol production. According to data referenced above, 24.7% is dry material; then 69,160 tons of dry material could be obtained. Assuming a yield of 0.34 liters of ethanol per kilogram of dry material, 23,000,000 liters of ethanol could be obtained per year. This productivity is comparable to the one that is provided by new bioethanol plants being actually under construction in the country.

The location of a proposed plant could be fixed in Nariño, Cundinamarca or Boyacá Departments, due to higher productivity of the crop and to the actual absence of projects of ethanol production in these regions. The decision depends on many factors, which must be balanced in an optimal point:

- Region with major quantity of remnants.

Table 9 Average composition of crude potato (Del Valle 2008)

- Region with easier accessibility from the rest of the country to economically collect and transport the raw materials.
- Region of major coverage for ethanol commercializa-

Table 9 Average composition of crude potato (Der varie 2008).				
Component	Content (%)			
Moisture	75.3			
Proteins	2.47			
Fat	0.28			
Fiber	0.53			
Ash	1.37			
From 100% of dry material:				
Starch	60 - 85			
Sugars	0.5 - 1.8			
Citric acid	0.5 - 0.7			

tion.

- Region, where the installation of a plant for fuel ethanol production has priority due to social considerations.

Independent on the selected region, the installation of a plant to produce ethanol from potato crop remnants in Colombia, would promote the economic and social developments of all regions that produce the crop. When an added value is given to potato, it contributes to farmers revenues. In addition, an environmental problem could be solved when a correct disposition of "crops residues" is found. At long term, the potential crop areas could be exploited as reserve when the quantity of generated remnants varies notoriously.

## BIOPLASTICS PRODUCTION FROM POTATO STARCH

There is an increased interest in the utilization of renewable resources for the preparation of alternative materials to conventional petroleum-based plastics that would combine renewability and biodegradability with the functionality of petroleum-based plastics. Biodegradable materials, including bioplastics may be grouped as follows: natural biodegradable polymers or biopolymers (starch, cellulose, chitin and chitosan, alginic acid, polypeptides of natural origin and bacterial polyesters), polymers with hydrolyzable backbones susceptible to biodegradation (e.g. polyesters and polycaprolactone) and polymers with carbon backbones (e.g., vinyl polymers) that require an oxidation process for biodegradation. In the category of biobased biodegradable materials suitable for production of biodegradable films can be include these main categories: cellulose-based films, starch-based polymers, polyhydroxybutyrate polymers, and polylactides (Briassoulis 2004).

#### Starch

The storage of carbohydrates in plants is starch. It occurs in most higher plant species in the form of roughly spherical granules consisting of about 77% of starch and 1% of other dry matter (lipids, proteins, minerals); the remainder of the mass being water. The moisture content of air-equilibrated starches ranges from about 10-12% (cereal) to about 14-18% (some roots and tubers). Most natural starches are composed of at least two types of alphaglucan, amylose and amylopectin, which represent approximately 98-99% of the dry weight. The 'waxy' starches contain less than 15% amy-lose, 'normal' 20-35% and 'high' (amylo-) amylose starches greater than about 40% (Tester et al. 2004; Thunwall et al. 2006). Amylose is a linear polymer with  $\alpha$ -1,4 linkages between the anhydroglucose units, and its molecular mass is typically in the range of  $10^5-10^6$  g/mol. Amylopectin is an extensively branched polymer. It has a backbone structure of  $\alpha$ -1,4 linkages between the anhydroglucose units with branching at the  $\alpha$ -1,6 position. Some of these characteristics (Lui et al. 2002) are shown in the Table 10.

Starch properties depend on the physical and chemical characteristics, such as mean granule size, granule size distribution, amylose/amylopectin ratio and mineral content (Kaur *et al.* 2007). Average molecular weights of  $2 \times 10^6$  g/mol and  $20 \times 10^6$  g/mol, determined by light scattering, have been reported for amylose extracted from maize and potato, respectively and correspondingly. Values of  $112 \times$ 

 Table 10 Some characteristics of amylose and amylopectin from potato and maize.

	Amylose		Amylopectin	
	Potato	Maize	Maize	
Iodine binding capacity (g/100 g)	20.5	20.0	1.25	
β-amylolysis (%)	80	84	60	
DPW (Range)	840 -	580 -		
	21800	22400		

DPW: Degree of polymerization by weight.

 $10^6$  g/mol and  $61 \times 10^6$  g/mol have been reported to amylopectin of maize and potato, respectively (Aberle *et al.* 1994). Starch granule size varies from source to source (e.g., average diameters, rice: 3 µm, potato: 35 µm, corn 10 µm) (Briassoulis 2004; Kaur *et al.* 2007).

Cereal starches produce an A-crystalline pattern (monoclinic lattice) with densely packed double helices in the unit cell. B-type polymorph appears mostly in potato and other tuber starches (hexagonal lattice), in which the double helices packed in parallel fashion are combined with structured water. C-type patterns occur in certain legume starches and is thought to be an intermediate structure between the Aand B-types (Thiré *et al.* 2003). The original structure can be disrupted by heating and shearing giving a thermoplastic material. This can be accomplished with a conventional extruder or by gel casting into films (Rindlav-Westling *et al.* 1998).

#### Biodegradable plastics in the world

The biodegradability of organic substances is the degree of the changes in physical and chemical characteristics and molecular structure of organic substances under degradation by natural microorganism over a period of time. Biodegradability is tied to a specific environment. For instance, the usual biodegradation time requirement for bioplastics to be composted is 1 to 6 months (Mohee and Unmar 2007). There are currently few international standards for compostability and biodegradability (ASTM-6400-99, EN13432, ISO14855, DIN V49000 and DIN V 54900).

The no degradable plastic waste fouling the environment is stimulating a rising demand for degradable plastics. Cellulose, starch, polylactic acid (PLA), microbial polyhydroxyalkanoates (PHAs) and polyamide 11 (PA11) are the most common types of bioplastics. From them, starch and PLA based materials can be found in potato and potato wastes. Baked starch foams have recently been intensely explored for use in disposable single-use packaging items. Increasing amylase content and starch concentration can be obtained denser, stronger but low flexible foams. Flexibility can be improved with the addition of softwood pulp fiber or CaCO<sub>3</sub> to the formulation. Baked starch foam properties were further improved with chemically modified starches and additives such as aspen fiber and monostearyl citrate. To overcome the effect of higher humidity on the foam products natural rubber latex could be used in the batter formulation (Shey et al. 2006). Polylactic acid (PLA) is aliphatic polyester made up of lactic acid (2-hydroxy propionic acid). This monomer and the biopolymer can be produced by fermentation of starch. PLA is a thermoplastic with high mechanical strength, thermal plasticity, biodegradability, and biocompatibility. Historically, the uses of PLA have been mainly limited to biomedical areas due to its friendly adsorption characteristics. Over the past decade, the discovery of new polymerization routes which allow the economical production of high molecular weight PLA, along with the elevated environmental public requirements, have resulted in an expanded use of PLA for use in service ware; grocery, waste, and composting bags, mulch films, and controlled release matrices for fertilizers and pesticides (Guan et al. 2005; Lim et al. 2008).

Microbial polyhydroxyalkanoates (PHAs) have attracted research and commercial interests worldwide because they can be used as biodegradable thermoplastics and also because they can be produced from renewable resources. Several types of PHAs have been identified to possess commercial value, i.e., poly(3-hydroxybutyrate) [P(3HB)], poly(3-hydroxybutyrate-*co*-3-hydroxybutyrate [P(3HB-*co*-3HV)] PHBV, poly(3-hydroxybutyrate-*co*-4-hydroxybutyrate [P(3HB-*co*-3HV)] PHBV, poly(3-hydroxybutyrate-*co*-3-hydroxybutyrate-*co*-3-hydroxybutyrate [P(3HB-*co*-3HV)] (Carole *et al.* 2004; Loo and Sudesh 2007).

The current production capacity for biodegradable materials globally is currently around 300,000 tons. The majority of plants entered in force since the year 2000. Cargill Dow LLC's polylactide (PLA) polymer, also known as NatureWorks, with a production of 140,000 tons per year, is the world's largest bioplastics producer. Other smaller producers come from countries such as Japan (10,000 tons per year) and China. The Italian company Novamont has been manufacturing materials based on complexing plant starch and biodegradable polyester (Mater-Bi<sup>®</sup>, 20,000 tons per year). Stanelco (UK) and its subsidiary, Biotec (Germany), also produce starch based bioplastics (Bioplast, 7500 tons per year). Germany. BASF's most important producer of biodegradable synthetic polymers - BSP - expanded its capacities in 2006 by a further 6,000 tons to 14,000 tons annual production. This company also produces thermoplastic starch, PLA and BDP blends (Ecoflex and Ecovio). BASF announced the construction of a new production facility in Ludwigshafen. Starting in 2010, this facility will take up the production of the biodegradable material 'Ecoflex' with an annual capacity of 60,000 tons. This step will increase the 'Ecoflex' production capacity from presently 14,000 to 74,000 tons per year. Various PHA type biobased polyester manufacturers are planning on establishing production capacity in the coming three to five years. In this time frame, DuPont and Tate & Lyle will also commence producing a polyester which consists of up to approx. 40% from 1,3-Propanediol (PDO), and is biotechnologically produced (50,000 tons capacity). Pyramid Bioplastics, a partnership of Pyramid Technologies Ltd., Switzerland, and German Bioplastics GmbH, is establishing a production facility in Guben (Brandenburg) for the production of PLA (polylactic acid) with a capacity of 60,000 tons annually (Japan Echo 2003; Novamont 2007; Bio-Polym Blog 2008; European Bioplastics 2008; Plantic 2008; Stanelco 2008).

#### Plastification and gelatinization

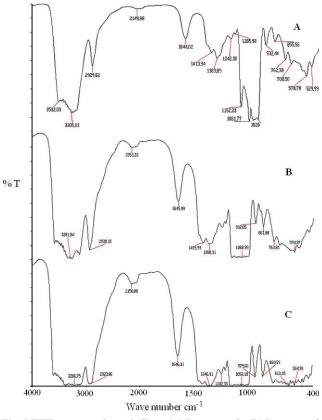
The plastification process is the disruption of granular starch, which involves the transformation of the semicrystalline granule into a homogeneous, rather amorphous material by the destruction of hydrogen bonds between starch molecules. The process occurs synchronously with the formation of hydrogen bonds between the plasticizer and starch molecules (Yang et al. 2006). Disruption can be accomplished by the presence of an appropriate plasticizer and the application of thermomechanical energy in a continuous process. The combination of thermal and mechanical inputs is obtained by extrusion, injection-molding or casting techniques. Then, under temperature and shearing, starch is plasticized. After processing, a homogeneous molten phase is obtained. Swelling is accompanied by disruption of the native crystalline structure and solubilization of amylose. This phenomenon is known as gelatinization.

Several methods have been used to gain new insights into the physics of gelatinization. They include viscosity measurements, optical microscopy, electron microscopy, differential scanning calorimetry (DSC), X-ray diffraction, nuclear magnetic resonance spectroscopy (NMR) and Fourier transformed infrared spectroscopy (FTIR). The calorimetry technique is associated with both first order (melting) and second-order (glass) transitions. X-ray diffraction has been used to study starch crystallinity and to characterize the transition in starch gelatinization. The IR spectrum of starch has been shown to be sensitive to changes in molecular structure, such as starch chain conformation, helicity, crystallinity, retrogradation process and moisture content. FTIR is limited to study starch-water systems only at low starch contents (Lui et al. 2002). Fig. 7 shows FTIR spectra of native and plasticized potato starch films.

#### Advantages and drawbacks of starch films

The starch films exhibit good mechanical properties and are excellent oxygen barriers. Their water vapour permeability has been reported to be high, and is explained by the hydrophilic nature of starch.

The attractive film properties are attributed mainly to



**Fig. 7 FTIR spectra of starch films.** (A) Potato starch. (B) Potato starch with sorbitol. (C) Potato starch with glycerol. The peak at 1020 cm<sup>-1</sup> is assigned to the vibration of C–O–H deformation and is related to changes in the amorphous and crystalline parts of the granule (Lui *et al.* 2002). Another characteristic band was observed between 3305 and 3532 cm<sup>-1</sup>. It was assigned to the hydroxyl group stretching vibrations. The characteristic peak 1082 and 1152 cm<sup>-1</sup> (**Fig. 7A**) was ascribed to C–O bond stretching of C–O–H group. The intensity at 1640 cm<sup>-1</sup> corresponds to the vibration of O–H stretching in starch and absorbed water. This is because H bonds and hydrophobic bonds may be affected at this temperature (Yang *et al.* 2006).

the amylase present in starch, rather than the amylopectin (Bengtsson et al. 2003). A major drawback of starch however is its high hygroscopicity and its sensitivity as a mechanical and barrier material to water or moisture. This hydrophilic nature of starch is a major constraint that seriously limits the development of starch-based materials. In fact, such products are highly water-sensitive, and their properties depend on the ambient humidity. Moreover, the ageing of hydrophilic polymers causes cracks at low and high partial water vapor pressures. Except for the lower water content, ageing can be explained by molecular motion enhanced with sorbed water. Induced macromolecular reorganization in a phenomena called crystallization or retrogradetion at temperatures above glass transition and/or physical ageing by densification of microdomains below this temperature (Delville et al. 2002). The mechanical properties of starch in mean ambient humidity, particularly poor elongation (6%) and high maximal strength (40 MPa), are indicative of a vitreous material with glass transition temperature above ambient temperature (Lourdin et al. 1997).

#### Plasticizers

The glass transition temperature of amorphous starch can be controlled by adding a plasticizer (Lourdin *et al.* 1997). Traditional plasticizers are polyols, such as glycerol, glycol, xylitol, sorbitol, and sugars. Some small molecules containing –CO–NH– functional group, like urea, also proved to be a plasticizer for the native starch. Recently, formamide or formamide/urea and ethylene formamide could also plasticize starch (Yang *et al.* 2006). For plasticized (glycerol)

films, however, the tensile strength increases with amylose content, while elongation decreases. The mechanical properties stay unchanged above an amylose content of about 30-40%. The amylose/amylopectin ratio affects the morphology of the formed films: higher amylose content leads to a more homogeneous film, and a higher amylopectin content increases phase separation (Rindlav-Westling et al. 1998). Glycerol and sorbitol are the excipients most widely studied. At low plasticizer content, the plasticizer (glycerol or sorbitol) does not have the classical effect of elongating starch films. This phenomenon, well known from synthetic polymer science, is called the antiplasticization effect. The elongation starts to increase, with higher plasticizer contents that approximately reach 15% for glycerol and 27% for sorbitol. The tensile strength of starch films decreases continuously with the increase of plasticizer content (Lourdin et al. 1997).

#### **Modified starches**

Chemical derivatization has long been studied to produce waterproof materials. The main aim is to produce fully biodegradable thermoplastic materials. The control of the gel formation is a key factor in starch functionality, and is achieved mainly by chemical modification when starch is in a granular state. Crosslinking glucan chains within the granule restrict swelling, whereas the addition of charged groups to the chains stabilises gel formation. Starches that are modified in this way become tolerant of extremes of heat and cold and of high or low levels of pH, and thus, can be used in a wide variety of processing conditions.

The properties of some modified starches and their applications are noted as follows (Singh *et al.* 2007):

- Partial pregelatinization by acid or enzymatic hydrolysis: Cold water dispersibility, reduced molecular weight of polymers, increased retrogradation and setback.
- *Oxidation/bleaching:* Low viscosity, high clarity, and low temperature stability.
- *Pyroconversion (dextrinization)*: Low to high solubility depending on conversion, low viscosity, high reducing sugar content. Used as coating materials for various foods, good film forming ability and as fat replacers in bakery and dairy products.
- *Etherification*: Improved clarity of starch paste, greater viscosity, reduced syneresis and freeze-thaw stability. Used in wide range of food applications such as gravies, dips, sauces, fruit pie fillings and puddings.
- *Esterification*: Lower gelatinization temperature and retrogradation, lower tendency to form gels and high-

Table 11 Mechanical properties of some kinds of starch films

er paste clarity.

- *Cross-linking*: Higher stability of granules toward swelling, high-temperature, high shear and acidic conditions.
- *Dual modification*: Stability against acid, thermal and mechanical degradation and delayed retrogradation during storage.

In some chemical modification processes, it is common to use organic solvents, and mixtures thereof, to achieve firstly starch solubilization, and then modification. However, the utilization of an organic solvent is prohibited in industrial applications, especially in food sector. Among the various derivatives of starch, starch esters are suitable candidates for potentially replacing non-degradable thermoplastics in certain applications (Kapusniak and Siemion 2007).

#### **Plastics and bioplastics in Colombia**

The production of bulk plastics in Colombia reached US\$ 2.160 millions in 2005. The employment jobs by plastic industry were 37.580 (Acoplásticos 2005). The total value of Colombia's plastic and packaging products exports raised to US\$871 millions in 2006. This is an increase on about 132% compared to US\$ 375 millions achieved in 2002. However there is no information about degradable plastics production, imports or exports. Canadian company EPI, represented by Biopack of Colombia, and the British Symphony Environmental Limited are commercializing special additives to reduce the degradation time of synthetic plastics. A local industry, Plastiaromas, is planning on establishing biodegradable plastic production in the coming year (Proexport 2007). Recently some Colombian researchers have been interested in bioplastics based on cassava and potato starch as a good alternative for using residues. Additionally, reduction of oil consumption (used for non renewable plastics) and environmental advantages of bioplastics are an attractive area of development for Government and Industry.

#### **Properties of starch films**

In general, granular starch may be used in two ways in biodegradable plastics. It may be compounded into plastics in the form of biodegradable filler or it may be plasticized with water (5-20%) and other compatible polymers to become part of the plastic matrix (Singh *et al.* 2007).

Films formed of starch are amorphous. The degree of crystallinity depends on the film forming conditions. For synthetic polymers, it is known that the process technique and conditions affect the mechanical properties of the material. This also applies to thermoplastic starch, but the situa-

Polymer	%	Stress at break, $\sigma_b$	Strain at break, e <sub>b</sub>	Maximum stress	Reference
-	RH	(MPa)	(%)	(Mpa)	
Amylose	50	20	31		Rindlav-Westling
Amylopectin	50	6	29		et al. 1998
Amylose	65	20	46		
Amylose	RC	23	10		
Amylopectin	RC	5	25		
High-amylose corn starch ~50% amylose	50	50	2,5		
High-amylose corn starch ~55% amylose	60	38	9		
Low density polyethylene		7 - 16	100 - 800		
Normal potato starch 10:3:4.5 *	33	19 (4)	8.4 (0.3)	564 (82)	Thunwall et al.
Normal potato starch 10:3:4.5	53	56 (9)	4.5 (0.2)	117 (29)	2006
Normal potato starch 10:3:4.5	70	53 (14)	2.2 (0.4)	13 (3)	
High-amylose potato starch 10:3:4.5	33	44 (8)	14 (0.5)	797 (53)	
High-amylose potato starch 10:3:4.5	53	49 (4)	10 (0.6)	164 (30)	
High-amylose potato starch 10:3:4.5	70	73 (35)	3.0 (1.1)	11 (0.3)	
Normal potato starch 10:0:8	53	2.2 (2.4)	25 (2.4)	2530 (675)	
High-amylose potato starch 10:0:8	53	8.4 (7)	33 (6.9)	2180 (669)	

\* 10 : 3 : 4.5 (starch: glycerol: ether).

RC: room conditions.

In parentheses: standard deviations

Table 12 Values of	permeability o	of some syn	thetic and	non syntl	netic films.


Film/coating material	Test conditions	O <sub>2</sub> (m <sup>3</sup> .m / m <sup>2</sup> .s.Pa)	CO <sub>2</sub> (m <sup>3</sup> .m / m <sup>2</sup> .s.Pa)	H <sub>2</sub> O vapor (g.m / m <sup>2</sup> .s.Pa)	Reference
Edible coating material					
Chitosan	25°C, 50-70% RH	$1.4 \times 10^{-21}$		$4.9 \times 10^{-10}$	Lin and Zhao 2007
Soy protein	25°C, 50-70% RH	$3.14 \times 10^{-19}$		$3.49\times10^{-10}$	
Sucrose polyester	25°C, 50-70% RH	$2.10 \times 10^{-18}$		$4.2 \times 10^{-13}$	
Wheat gluten	25°C, 50-70% RH	$2.89 \times 10^{-17}$	$2.13 \times 10^{-18}$	$9.18 \times 10^{-11}$	
Cellulose-based					
Cellulose acetate	30°C, 90% RH	$5,928 \times 10^{-8}$	$5,168 \times 10^{-7}$	0,00057	Brandrup et al. 1999
Cellulose hydrate	0°C, 43% RH	$0.00536 \times 10^{-17}$	$0.00974 \times 10^{-17}$		Jasse et al. 1994
Cellulose hydrate	0°C, 76% RH	$0.00665 \times 10^{-17}$	$0.0539 \times 10^{-17}$		
Hydroxypropyl cellulose (HPC)	25°C, 50-70% RH	$3.1 \times 10^{-6}$	$1.13 \times 10^{-4}$	$5.55 \times 10^{-7}$	Lin and Zhao 2007
Hydroxypropyl methylcellulose (HPMC)	24°C, 50% RH	$3,1481552 \times 10^{-18}$			Miller and Krochta
Methylcellulose (MC)	24°C, 50% RH	$1,1226877 \times 10^{-18}$			1997
Methylcellulose (MC)	25°C, 50-70% RH	$3.85 \times 10^{-6}$	$6.9 \times 10^{-5}$	$9.35 \times 10^{-11}$	Lin and Zhao 2007
Starch-based					
Amylomaize starch	25°C, <100% RH	<7,523165 × 10 <sup>-19</sup>			Miller and Krochta 1997
Amylose	50-85% RH	$8,1018 \times 10^{-17}$		$1,1921 \times 10^{-6}$	Rindlav-Westling et
Amylose	1-53% RH	n.d		$5,44 \times 10^{-8}$	al. 1998
Amylose	29-81% RH	n.d		$2,662 \times 10^{-7}$	
Compression molded thermoplastic potato starch				$7,2916 \times 10^{-8}$	
Compression moulded thermoplastic potato starch		$7,407 \times 10^{-17}$		$1,495 \times 10^{-7}$	
Hydroxypropylated amylomaize starch	25°C, <78% RH	~ 0			Miller and Krochta 1997
Protein-based					1997
Collagen	RT, 63% RH	$2,6967653 \times 10^{-19}$			Miller and Krochta
Collagen	RT, 93% RH	$1,0300949 \times 10^{-17}$			1997
Gluten: glycerol (2.5:1)	25°C, 0% RH	$7,060201 \times 10^{-20}$			
Soy protein isolate: glycerol (2.4:1)	25°C, 0% RH	$7,060201 \times 10^{-20}$			
Zein	25°C, 50-70% RH	$7.84  imes 10^{-19}$	$2.67 \times 10^{18}$	$1.17\times10^{-10}$	
Zein:PEG+glycerol (2.6:1)	25°C, 0% RH	$4,4791767 \times 10^{-19}$			
Whey protein isolate (WPI)	25°C, 50-70% RH	$1.13 \times 10^{-18}$		$1.1 \times 10^{-9}$	Lin and Zhao 2007
Whey protein isolate: glycerol (2.3:1)	23°C, 50% RH	$8,8078901 \times 10^{-19}$			Miller and Krochta
Whey protein isolate: sorbitol (2.3:1)	23°C, 50% RH	$4,976863 \times 10^{-20}$			1997
Synthetic polymer					
Ethylene vinyl alcohol copolymer (EVOH) 70% VOH	23°C, 95% RH	1,388892 × 10 <sup>-19</sup>			Miller and Krochta 1997
High-density polyethylene (HDPE)	30°C, 90% RH	$8,056 \times 10^{-8}$	$2,66 \times 10^{-0,7}$	$9,88 \times 10^{-0,7}$	Brandrup et al. 1999
High-density polyethylene (HDPE)	25°C, 50-70% RH	$5.02 \times 10^{-18}$		$2.52 \times 10^{-13}$	Lin and Zhao 2007
Low-density polyethylene (LDPE)	30°C, 90% RH	$4,18 \times 10^{-7}$	$2,6752 \times 10^{-0,6}$	$6,08 \times 10^{-6}$	Brandrup et al. 1999
Low-density polyethylene (LDPE)	25°C, 50-70% RH			$8.1 \times 10^{-13}$	Lin and Zhao 2007
Nylon 6	30°C, 90% RH	$2,88 \times 10^{-9}$	$1,21 \times 10^{-8}$	$5,32 \times 10^{-4}$	Brandrup et al. 1999
Polyester	25°C, 50-70% RH	$2.69 \times 10^{-19}$	$2.61 \times 10^{-17}$	$3.6 \times 10^{-13}$	Lin and Zhao 2007
Polyestyrene	30°C, 90% RH	$8,36 \times 10^{-8}$	$6,688 \times 10^{-7}$	$9,12 \times 10^{-5}$	Brandrup et al. 1999
Poly(vinylidene chloride) (PVDC)	30°C, 90% RH	$4,028 \times 10^{-10}$	$2,204 \times 10^{-9}$	$1,064 \times 10^{-7}$	1
Polypropylene (PP)	25°C, 50-70% RH	$5.5 \times 10^{-17}$		$6.5 \times 10^{-13}$	Lin and Zhao 2007
Poly(vinyl alcohol)	0°C, 0% RH	$0,00005 \times 10^{-17}$	$0.00924 \times 10^{-17}$	$5,25 \times 10^{-17}$	Jasse et al. 1994
Polyvinyl chloride (PVC)	25°C, 50-70% RH	$5.15 \times 10^{-19}$	$1.35 \times 10^{-18} - 2.7 \times 10^{-17}$	$2.16 \times 10^{-11}$	Lin and Zhao 2007
Polyethylene terephthalate (PET)	25°C, 50-70% RH	$2.15 \times 10^{-19}$	$6.7 \times 10^{-19} - 1.12 \times 10^{-18}$		

RH: Relative Humidity

tion is somewhat more complex, since the initial water content (i.e., before processing the material) also has some effect (Thunwall *et al.* 2006). The mechanical and barrier properties of starch films depend (among other things) on the environment and place limitations on the use of the films. The mechanical properties of pure amylose and pure amylopectin films are different. Usually amylopectin films have a more brittle character than amylose (Krogars 2003). Higher strength and toughness are expected from thermoplastic starch materials with a higher amylose content are possibly associated with a more entangled starch network (Thunwall *et al.* 2006). **Table 11** shows the mechanical properties of pure amylose and pure amylopectin films compared with film-formers currently used as coating materials in similar applications. **Table 12** shows the water vapor, oxygen, and carbon dioxide permeability values of some film materials.

#### Surface morphology with AFM

Atomic force microscopy (AFM) is a technique that provides direct spatial mapping of surface topography and surface heterogeneity with nanometer resolution without any specific sample preparation conditions. AFM has been used to examine the surface and internal structure of starch granules, the surface of extruded films and starch films prepared by casting (Thiré *et al.* 2003). Micrographs of three types of potato starch films are shown in **Fig. 8**. As shown in the figure in plasticized films (B and C), the matrix microstructure is similar, independent of the preparation



**Fig. 8 AFM micrograph of starch films.** (A) Potato starch. (B) Potato starch sorbitol. (C) Potato starch with glycerol. Test conditions: Starch: Plasticizer: water (10: 3: 4.5), 25°C, 60-80% RH.

conditions, and bright domains. This pecularity is attributed to the existence of glycerol-rich phases. This type of analysis can give very important information about the attributes of the potato starch films to be used in different industrial applications.

#### **CONCLUDING REMARKS**

Given the status of the potato industry in Colombia, manufacturers are looking towards the production of value added products from the tuber. Due to high content of starch in potato, it has been proposed as a feedstock for bioethanol and bioplastics production. The analysis realized reveals that the production of fuel ethanol from potato starch is technically viable and that it could provide solutions to many social, environmental and economical problems associated with the potato crop in the country. Previous analyses showed that bioethnol plants can produce up to 15.000 liters per day which invariably would be a sustainable alternative for rural communities located in the colombian mountains. Likewise, the production of bioplastics is a promising alternative since starch is considered an important biodegradable material suitable for the production of plastic films. The advantages of starch for plastic production include its renewability, good oxygen barrier in the dry state, abundance, low cost and biodegradability. Different mechanical properties can be obtained depending of the plasticizer content, botanical origin of starch and film processing conditions. However, research is needed in this area to utilize the full potential of potato starch.

### ACKNOWLEDGEMENTS

The authors express their acknowledgments to the Colombian Institute for Development of Science and Technology (COLCIENCIAS) and National University of Colombia at Manizales for financing different research projects in biofuels and bioplastics production from different starch materials during last ten years.

#### REFERENCES

- Abd-Aziz S (2002) Sago starch and its utilization. Journal of Bioscience and Bioengineering 94, 526-529
- Aberle T, Burchard W, Vorwerg W, Radosta S (1994) Conformational contributions of amylose and amylopectin to the structural properties of starches from various sources. *Starch* 46, 329-335
- Abouzied MM, Reddy CA (1986) Direct fermentation of potato starch to ethanol by cocultures of Aspergillus niger and Saccharomyces cerevisiae. Applied and Environmental Microbiology 52, 1055-1059
- Abouzied MM, Reddy CA (1987) Fermentation of starch to ethanol by a complementary mixture of an amylolytic yeast and *Saccharomyces cerevisiae*. *Biotechnology Letters* **9**, 59-62
- Acoplásticos (2005) Plataforma virtual de información. Bogotá, Colombia. Available online: http://www.acoplasticos.org/
- Araya J (1998) Determinación de la concentración de nutrientes necesaria para mejorar el rendimiento del proceso fermentativo de la Fábrica Nacional de Licores. BEng(Chem) thesis, University of Costa Rica, San José, Costa Rica, 90 pp
- Arias AF (2007) Los biocombustibles en Colombia. Agricultural and Rural Development Department of Colombian Republic, 7 July 2007, Santa Martha, Colombia. Available online:

 $http://www.snc.gov.co/pagina_nueva/presentaciones/bio/min_agricultura.pdf$ 

Arias AF (2008) Estadísticas sector agropecuario. Agricultural and Rural Development Department of Colombian Republic, Bogotá, Colombia. Available online: http://

www.minagricultura.gov.co/archivos/carpeta ministro 6 mayo 2008.pdf

- Bengtsson M, Koch K, Gatenholm P (2003) Surface octanoylation of highamylose potato starch films. Carbohydrate Polymer 54, 1-11
- Bio-Polym Blog (2008) Information on Biodegradable Polymers, Bioplastics ... All about Bio-based Materials. France. Available online: http://biopol.free.fr/
- Brandrup J, Immergut EH, Grulke E (1999) Permeability and diffusion data. In: *Polymer Handbook 2* (4<sup>th</sup> Edn, Vol I), Wiley, NY, pp 543-569
- Briassoulis D (2004) An overview on the mechanical behaviour of biodegradable agricultural films. *Journal of Polymers and the Environment* 12, 65-81
- Cardona CA, Sánchez OJ (2007) Fuel ethanol production: Process design trends and integration opportunities. *Bioresource Technology* 98, 2415-2457
- Carole TM, Pellegrino J, Paster MD (2004) Opportunities in the industrial biobased products industry. Applied Biochemistry and Biotechnology 115, 871-885
- Centro Internacional de la Papa CIP (2007) The world potato atlas Country maps. Available online:
- http://research.cip.cgiar.org/confluence/display/wpa/Country+Maps
- Claassen PAM, van Lier JB, Lopez Contreras AM, van Niel EWJ, Sijtsma L, Stams AJM, de Vries SS, Weusthuis RA (1999) Utilization of biomass for the supply of energy carriers. *Applied Microbiology and Biotechnology* 52, 741-755
- Del Valle A (2008). Diferentes usos de la papa. Colombian Federation of Potato Producers, 6 March 2008, Bogotá, Colombia. Available online: http://www.easyfairs.com/shows/521/PRESENTACION%20DIFERENTES% 20USOS%20DE%20LA%20PAPA%20-%20FEDEPAPA.pdf
- Delville J, Joly C, Dole P, Bliard C (2002) Solid state photocrosslinked starchbased films: A new family of homogeneous modified starchers. *Carbohydrate Polymers* 49, 71-81
- Ebrahimi F, Khanahmadi M, Roodpeyma S, Taherzadeh MJ (2008) Ethanol production from bread residues. *Biomass and Bioenergy* **32**, 333-337
- Espinal CF, Martínez H, Pinzón N, Barrios CA (2006) Documento de Trabajo No. 100: La cadena de la papa en Colombia. Observatorio Agrocadenas Colombia, Agricultural and Rural Development Department, Bogotá, Colombia. Available online: http://www.agrocadenas.gov.co
- Espinal CF, Martínez H, Pinzón N, Peña Y (2005) Documento de Trabajo No. 86: La industria procesadora de papa, plátano y yuca: el mercado de pasabocas (snacks) y congelados en Colombia. Observatorio Agrocadenas Colombia, Agricultural and Rural Development Department, Bogotá, Colombia. Available online: http://www.agrocadenas.gov.co
- European Bioplastics (2008) Publications. Berlin, Germany. Available online: http://www.european-bioplastics.org/index.php?id=191
- Gapes JR (2000) The history of the acetone butanol project in Austria. Journal of Molecular Microbiology and Biotechnology 2, 5-8

- Ghosh P, Ghose TK (2003) Bioethanol in India: recent past and emerging future. Advances in Biochemical Engineering/Biotechnology 85, 1-27
- Gnansounou E, Dauriat A, Wyman CE (2005) Refining sweet sorghum to ethanol and sugar: economic trade-offs in the context of North China. *Biore-source Technology* 96, 985-1002
- **Gonzáles J, Molina M** (2006) Estudio de los factores que afectan la hidrólisis enzimática y el proceso fermentativo para la producción de alcohol a partir de papa. *Ingeniería* **16**, 29-39
- Guan J, Eskridge KM, Hanna MA (2005) Acetylated starch-polylactic acid loose-fill packaging materials. *Industrial Crops and Products* 22, 109-123
- Guimarães WV, Ohta K, Burchhardt G, Ingram LO (1992) Ethanol production from starch by recombinant *Escherichia coli* containing integrated genes for ethanol production and plasmid genes for saccharification. *Biotechnology Letters* 14, 415-420
- Hammond JB, Egg R, Diggins D, Coble CG (1996) Alcohol from bananas. Bioresource Technology 56, 125-130
- Herrera CA (2006) Análisis agenda papa demandas de la cadena 1999–2006. Corpoica, 18 September 2006, Bogotá, Colombia. Available online: http:// www.redepapa.org/analisisagenda.pdf
- Japan Echo Inc. (2003) Science and Technology. Bioplastic: Eco-friendly material has a bright future. Japan. Available online:
- http://web-japan.org/trends/science/sci031212.html
- Jasse B, Seuvre AM, Mathlouthi M (1994) Permeability and structure in polymeric packaging materials. In: Mathlouthi M (Ed) Food Packaging and Preservation, Springer, NY, pp 1-22
- Kapusniak J, Siemion P (2007) Thermal reactions of starch with long-chain unsaturated fatty acids. Part 2. Linoleic acid. *Journal of Food Engineering* 78, 323-332
- http://ecce6.kt.dtu.dk/cm/content/abstract/3802/
- Kaur A, Singh N, Ezekiel R, Guraya HS (2007) Physicochemical, thermal and pasting properties of starches separated from different potato cultivars grown at different locations. *Food Chemistry* 101, 643-651
- Kettle Foods (2008) Production of fermentable sugars from potato waste for use. In: *The Production of Fuel Ethanol*, Oregon, United States. Available online: http://www.kettlefoods.com/members/erikr
- Kim S, Dale B (2004) Global potential bioethanol production from wasted crops and crop residues. *Biomass and Bioenergy* 26, 361-375
- Krogars K (2003) Aqueous-based amylose-rich maize starch solution and dispersion: a study on free films and coatings. BTech(Pharm) thesis, University of Helsinki, Helsinki, Finland, 48 pp
- Koutinas AA, Wang R, Webb C (2004) Evaluation of wheat as generic feedstock for chemical production. *Industrial Crops and Products* 20, 75-88
- Krishnan MS, Nghiem NP, Davison BH (1999) Ethanol production from corn starch in a fluidized-bed bioreactor. *Applied Biochemistry and Biotechnology* 78, 359-372
- Lee W-C, Huang C-T (2000) Modeling of ethanol fermentation using *Zymo-monas mobilis* ATCC 10988 grown on the media containing glucose and fructose. *Biochemical Engineering Journal* **4**, 217-227
- Lefebvre BG, Savelski MJ, Hecht GB (2008) Ethanol resistant and furfural resistant strains of *E. coli* FBR5 for production of ethanol from cellulosic biomass. Patent No. WO/2008/048513
- Liimatainen H, Kuokkanen T, Kääriäinen J (2004) Development of bioethanol production from waste potatoes. In: Pongrácz E (Ed) Waste Minimization and Resources Use Optimization Conference, 10 June, 2004, University of Oulu, Finland, pp 123-129
- Lim L-T, Auras R, Rubino M (2008) Processing technologies for poly(lactic acid). Progress in Polymer Science 33, 820-852
- Lin D, Zhao Y (2007) Innovations in the development and application of edible coatings for fresh and minimally processed fruits and vegetables. *Comprehensive Reviews in Food Science and Food Safety* **6**, 60-75
- Loo C-Y, Sudesh K (2007) Polyhydroxyalkanoates: Bio-based microbial plastics and their properties. *Malaysian Polymer Journal* 2, 31-57
- López-Ulibarri R, Hall GM (1997) Saccharification of cassava flour starch in a hollow-fiber membrane reactor. *Enzyme and Microbial Technology* 21, 398-404
- Lourdin D, Coignard L, Colonna P (1997) Influence of equilibrium relative humidity and plasticizer concentration on the water content and glass transition of starch materials. *Polymer* **21**, 5401-5406
- Lui Q, Charlet G, Yelle S, Arul J (2002) Phase transition in potato starch water system: I. Starch gelatinization at high moisture level. *Food Research International* 35, 397-407
- Miller KS, Krochta JM (1997) Oxygen and aroma barrier properties of edible films: A review. *Trends in Food Science and Technology* **8**, 228-237
- Mohee R, Unmar, G (2007) Determining biodegradability of plastic materials under controlled and natural composting environments. *Waste Management* 27, 1486-1493
- Moghtaderi B, Sheng C, Wall TF (2006) An overview of the australian biomass resources and utilization technologies. *Bioresources* 1, 93-115

- Nguyen M, Prince R (1996) A simple rule for bioenergy conversion plant size optimisation, bioethanol from sugar cane and sweet sorghum. *Biomass and Bioenergy* 10, 361-365
- Novamont (2007) Products in Mater-Bi<sup>®</sup> Outstanding at bioplastics awards. Novara, Italy. Available online: http://www.novamont.com/
- Plantic Technologies Limited (2008) Changing the nature of plastics. Australia. Available online: http://www.plantic.com.au/index.cfm
- Pochlebkin VV (1992) A History of Vodka, Verso, London, 222 pp
- Poitrat E (1999) The potential of liquid biofuels in France. *Renewable Energy* 16, 1084-1089
- **Proexport Colombia** (2007) Tendencias internacionales Diciembre 2007. El desarrollo de la industria de plásticos biodegradables. Bogotá, Colombia. Available online:

 $http://www.proexport.com.co/VBeContent/library/documents/DocNewsNo79\ 81DocumentNo7467.PDF$ 

- **Quintero JA, Montoya MI, Sánchez OJ, Giraldo OH, Cardona CA** (2008) Fuel ethanol production from sugarcane and corn: Comparative analysis for a Colombian case. *Energy* **33**, 385-399
- Rindlav-Westling A, Stading M, Hermansson A, Gatenholm P (1998) Structure, mechanical and barrier properties of amylose and amylopectin films. *Carbohydrate Polymers* 36, 217-224
- Ruohonen L, Penttilä M, Keränen S (1991) Optimization of *Bacillus* α-amylase production by *Saccharomyces cerevisiae*. Yeast **7**, 337-346
- Sánchez OJ, Cardona CA (2008) Trends in biotechnological production of fuel ethanol from different feedstocks. *Bioresource Technology* 99, 5270-5295
- Schwartz L (2008) China fuels ethanol industry with yams, sweet potatoes and cassava. *Renewable Energy World .com*. Beijing, China. Available online: http://www.renewableenergyworld.com/rea/news/story?id=52450
- Shey J, Imam SH, Glenn GM, Orts WJ (2006) Properties of baked starch foam with natural rubber latex *Industrial Crops and Products* 24, 34-40
- Singh J, Kaur L, Mccarthy OJ (2007) Factors influencing the physico-chemical, morphological, thermal and rheological properties of some chemically modified starches for food applications - A review. *Food Hudrocolloids* 21, 1-22
- Soni SK, Kaur A, Gupta JK (2003) A solid state fermentation based bacterial a-amylase and fungal glucoamylase system and its suitability for the hydrolysis of wheat starch. *Process Biochemistry* 39, 185-192
- Stanelco (2008) Biploastics. Southampton, United Kingdom. Available online: http://www.stanelcoplc.com/bioplastic-overview.html
- Tester R, Karkalas J, Qi X (2004) Starch composition, fine structure and architecture. *Journal of Cereal Science* 39, 151-165
- Thiré R, Simão R, Andrade C (2003) High resolution imaging of the microstructure of maize starch films. *Carbohydrate Polymers* 54, 149-158
- Thu Lan T, Nguyen SH, Gheewala SG (2008) Full chain energy analysis of fuel ethanol from cane molasses in Thailand. *Applied Energy* 85, 722-734
- Thunwall M, Boldizar A, Rigdahl M (2006) Compression molding and tensile properties of thermoplastic potato starch materials. *Biomacromolecules* 2, 981-986
- Vincent Corporation (1999) Ethanol from potato waste. Florida, USA. Available online:

http://www.vincentcorp.com/applications/food\_waste/issue93.html

- Von Sivers M, Zacchi G, Olsson L, Hahn-Hägerdal B (1994) Cost analysis of ethanol production from willow using recombinant *Escherichia coli*. Biotechnology Progress 10, 555-560
- Wang Q, Ma H, Xu W, Gong L, Zhang W, Zou D (2008) Ethanol production from kitchen garbage using response surface methodology. *Biochemical En*gineering Journal 39, 604-610
- Wang S, Ingledew W, Thomas K, Sosulski K, Sosulski F (1999) Optimization of fermentation temperature and mash specific gravity for fuel alcohol production. *Cereal Chemistry* 76, 82-86
- Wang S, Sosulski K, Sosulski F, Ingledew M (1997) Effect of sequential abrasion on starch composition of five cereals for ethanol fermentation. *Food Research International* 30, 603-609
- Warren R (2008) Make your own fuel Mashing and Fermentation. Making ethanol from: potato waste. Amsterdam. Available online: http://running\_on\_alcohol.tripod.com/id20.html
- Wilkie AC, Riedesel KJ, Owens JM (2000) Stillage characterization and anaerobic treatment of ethanol stillage from conventional and cellulosic feedstocks. *Biomass and Bioenergy* 19, 63-102
- Winner Network (2002) Village level bioenergy system based on sweet sorghum. Available online: http://winner-tips.org/article/articleview/319/1/17/
- Wu YV, Bagby M (1987) Recovery of protein–rich byproducts from sweet potato stillage folowing alcohol distillation. *Journal of Agriculture and Food Chemistry* 35, 321-325
- Yang J-H, Yu J-G, Ma X-F (2006) Preparation and properties of ethylenebisformamide plasticized potato starch (EPTPS). *Carbohydrate Polymers* 63, 218-223
- Zhan X, Wang D, Tuinstra MR, Bean S, Seib PA, Sun XS (2003) Ethanol and lactic acid production as affected by sorghum genotype and location. *Industrial Crops and Products* 18, 245-255