

A Molecular Cytogenetic Analysis of Introgression in Backcross Progenies of Intersectional *Lilium* Hybrids

Nadeem Khan^{1*} • Agnieszka Marasek-Ciolakowska^{2,3} • Songlin Xie² • Munikote S. Ramanna² • Paul Arens² • Jaap M. Van Tuyl²

¹ Umeå Plant Science Centre, Department of Plant Physiology, Umeå University, S-90187 Umeå, Sweden

² Laboratory Plant Breeding, Wageningen University and Research Centre, P.O. Box 16, 6700AA, Wageningen, The Netherlands

³ Institute of Horticulture, Department of Physiology and Biochemistry, Konstytucji 3 Maja Str. 1/3, 96-100 Skierniewice, Poland

Corresponding author: * khan_m_nadeem@yahoo.com

ABSTRACT

The genus *Lilium* is comprised of about 100 species and has been divided into seven taxonomic sections. The abundance and diversity of species within the genus *Lilium* offers numerous and rewarding possibilities to lily breeders. Species within the same section can be crossed by conventional hybridization and this has led to different hybrid groups of great commercial importance such as Longiflorum, Asiatic and Oriental lilies. On the other hand, the divergence of species between various taxonomic sections causes considerable difficulties for intersectional crosses. Such difficulties include crossing incompatibility barriers, embryo abortion, sterility and reduced fertility in intersectional hybrids. For these reasons, various pollination techniques followed by *in vitro* embryo (sac) rescue and ovary culture, chromosome doubling, and 2n gametes are used frequently to obtain progeny between parents from different sections. Being the largest genome in the plant kingdom, lily is used as a model plant for cytogenetic analysis. The genome composition of the hybrids and backcross progenies were monitored through genomic *in situ* hybridization (GISH). The progress in molecular cytogenetic studies has been associated with the analysis of introgression of chromosomal segments in backcross progenies of various interspecific hybrids, contribution of individual genome in the resultant progenies, and the mechanism of 2n gamete formation. Based on the cytological analysis of progenies derived from the use of both haploid and 2n gametes, cytological maps of three different genomes have been constructed and the relevance of these analyses for introgression in *Lilium* is demonstrated.

Keywords: chromosomal recombination, *in situ* hybridization, inter specific hybrids, 2*n* gametes, polyploidization **Abbreviations: BC**, back cross; **GISH**, genomic *in situ* hybridization; **FISH**, fluorescence *in situ* hybridization; **LA**, Longiflorum × Asiatic; LMoV, Lily-Mottle-Virus; **OA**, Oriental × Asiatic; **QTL**, quantitative trait locus

CONTENTS

INTRODUCTION	13
INTERSPECIFIC HYBRIDIZATION IN LILY	
LILY: A MODEL PLANT IN CYTOGENETICS	
MEIOSIS AND CYTOGENETIC EVALUATION OF 2N GAMETE FORMATION IN INTERSPECIFIC LILY HYBRIDS	
MOLECULAR CYTOGENETIC APPROACH IN LILIUM BREEDING	17
AN ILLUSTRATIVE EXAMPLE OF INTROGRESSION BREEDING	17
CYTOGENETIC MAPPING OF DIFFERENT LILY GENOMES	18
CONCLUSION AND FUTURE PERSPECTIVES	18
REFERENCES	19

INTRODUCTION

Lilies originated in the Himalayan region and they have been extended over the mountain areas in the Northern hemisphere (De Jong 1974). They have been cultured since ancient times and with the passage of time became one of the most important ornamental crops (Woodcock and Stern 1950). The genus *Lilium* belongs to the Liliaceae family and it is comprised of about 100 species (Comber 1949), and thousands of cultivars (Leslie 1982-2005). The lily species are taxonomically classified into seven different sections based on various morphological and physiological characteristics. The seven sections are *Lilium*, *Martagon*, *Pseudolirium*, *Archelirion*, *Sinomartagon*, *Leucolirion* and *Oxypetalum* (Comber 1949; De Jong 1974).

The species from these sections and their hybrids are used as garden plants and attractive for gardeners in Europe and North America. The lilies were sold in the markets which were propagated by seeds or clones from species until the attempts were made to make lily hybrids by Oregon Bulb Farm (OBF) after World War II (Lim et al. 2008). Initially, Asiatic hybrids were developed by OBF like 'Enchantment', 'Tabasco', 'Showboat' etc. Only since 1970's lily became an important cut flower in the commercial market and Oriental hybrids were introduced such as 'Sans Souci', 'Black Beauty', 'Le Rêve', etc. Since early 1980's Dutch lily breeding companies played a prominent role in the growth and commercialization of lily cultivars. More than 300 cultivars are registered per year and approxi-mately 9,500 lily cultivars have been registered (http:// www.lilyregister.com). The new cultivars are mostly intersectional (interspecific) hybrids and their demand is increasing year by year. It was estimated that the total bulbs production acreage of lily in the Netherlands was 4,161 ha in 2006 (Lim et al. 2008). Altogether more than 24% of total lily bulb production occupies interspecific hybrids. The lily



Fig. 1 Figure from different lily hybrids. (A) Longiflorum hybrids, (B) Asiatic hybrids (C) Oriental hybrids, and (D) Trumpet hybrids.

cultivars can be divided into three classes based on uses: one for cut flowers in the greenhouse, another as pot plant, and further for garden cultivation. Most of the cultivars, however, are interspecific hybrids within the sections (especially the Longiflorum, Oriental, Asiatic and Trumpet groups) and the most important cultivated groups are:

The **Longiflorum** hybrids (**L**-genome) originate from intra- or interspecific hybridization within the Leucolirion section. Most of these hybrids have trumpet-shaped, pure white flowers such as *L. longiflorum*, while *L. formosanum* have purple backed tepals. The hybrids in this section have a distinctive fragrance, year-round forcing ability and mostly outward-facing flowers (McRae 1990). Longiflorum hybrids involve the species *L. formosanum* and *L. longiflorum*.

The Asiatic hybrids (A-genome) are derived from interspecific crosses among at least 13 species of the Sinomartagon section such as *L. amabile*, *L. bulbiferum*, *L. cernuum*, *L. concolor*, *L. dauricum*, *L. davidii*, *L. duchartrei*, *L. lankongense*, *L. leichtlinii*, *L. maculatum*, *L. nepalense*, *L. loumilum*, and *L. tigrinum* (Leslie 1982-2005). Cultivars of Asiatic hybrid lilies have a wide colour variation in their flower tepals (orange, white, yellow, pink, red, purple and salmon) and early to late flowering (Woodcock and Stern 1950). Some species in this section show resistance to *Fusarium* and viruses (McRae 1998).

The **Oriental** hybrids (**O**-genome) are nowadays the most important lily hybrid group. They result from hybridization among six species of the Archelirion section. Generally, Oriental hybrids are late-flowering, with big and showy flowers with a pleasant fragrance (McRae 1998). Most Oriental hybrids show a fair degree of resistance to *Botrytis elliptica* (Barba-Gonzalez *et al.* 2005b). *L. alexandrae, L. auratum, L. japonicum, L. nobilissimum, L. rubellum, L. speciosum*, together make the Oriental lily hybrids.

The **Trumpet** hybrids (**T**-genome) are mostly selected for their flower type. The flowers are mostly yellow, sometimes pink and upright in position with distinctive fragrance. *L. henryi* and *L. regale* are included in this section. Longiflorum, Asiatic, Oriental and Trumpet hybrids have been shown in **Fig. 1**.

The species mentioned within each section are closely related. Since their genomes have close affinity, they are relatively easy to cross, and most of the F_1 hybrids are fer-tile (McRae 1990; Van Tuyl *et al.* 2002). These intra specific or intra sectional hybrids will not be referred to as 'hybrids' hence forth in this manuscript. On the contrary, the species that belong to different sections are difficult to hybridize, their genomes are clearly differentiated and the F_1 hybrids are sterile (with a few exceptions) and they will be indicated as hybrids. The species of the mentioned four main groups of lilies possess valuable horticultural characters such as flower size, shape, colour, direction of the flowers, stem length, different forcing periods, and the re-sistance to various fungal and viral diseases caused by Fusarium oxysporum, Botrytis elliptica and LMoV (Straathof and Van Tuyl 1994; Straathof and Löffler 1994a, 1994b; McRae 1998). The main aim of lily breeding is to combine desirable traits from different sections into new cultivars.

The present review focuses on cytogenetic of lily species with relation to introgression in the back cross progenies of intersectional lily hybrids. The attention was given to the species which are used in breeding of improved cultivars, including interspecific hybrids. Another important topic which is discussed in this article is meiotic analysis in *Lilium* species and 2n gametes formation in interspecific lily hybrids. Some recent work on chromosomal recombination and their rearrangements in interspecific lily hybrids using molecular cytogenetic studies is also reviewed.

INTERSPECIFIC HYBRIDIZATION IN LILY

As mentioned above lilies possess a wide variety of horticultural characteristics of major importance, like distinctive small and large flowers, various shapes and direction, wide variation in colours, different forcing time, variability in stem length and strength. However, resistance to certain pathogens restricted only to some species within different section. To combine these characteristics into a new hybrid, crosses are made despite of having pre- and post-fertilization barriers; however, this is the most important tool to combine traits from different sections to generate a completely new cultivar. Fig. 2 represents the crossing polygon of successful crosses of species between different sections of the genus Lilium. It was found that some of the hybrids in Oriental and Asiatic lilies are resistant to F. oxysporum, and B. elliptica (Barba-Gonzalez et al. 2005b). The F₁ hybrids of these interspecific crosses are obtained by overcoming the pre- fertilization and post fertilization barriers by employing different strategies such as cut style, inter stylar or *in vitro* pollination techniques followed by ovule, ovary and embryo rescue techniques (Van Tuyl et al. 1989a, 1989b; Van Tuyl et al. 1991). However, the diploid interspecific hybrids of lily are sterile. The sterility of diploid F_1 hybrids can be overcome e.g., via induction of polyploidization by treating diploid hybrids with colchicine or oryzalin (mitotic polyploidization) (Van Tuyl et al. 1992). Resulting tetraploid plants can be used for backcrossing with one of the putative parents to get triploid progenies in 4x - 2x cross combination. Although in such case, F₁ hybrid fertility is recovered, there are very little chances to get genetic variation in the subsequent progenies due to autosyndetic chromosome pairing between the parental genomes. However, it was found that some F₁ LA and OA hybrids produced 2n gametes. These hybrids were successfully used for back crossing to Asiatic parents and as the result of these crosses triploid progenies were obtained which exhibited intergenomic recombination (Lim et al. 2003; Barba-Gonzalez et al. 2004; Zhou et al. 2008; Khan et al. 2010). An important feature of sexual polyploidization through the use of 2n gametes is that it facilitates genetic variation in the BC_1 progenies which is absent in the case of BC_1 progenies generated from somatically doubled F₁ hybrids.

LILY: A MODEL PLANT IN CYTOGENETICS

Most of the species in the genus *Lilium* are diploid (2n = 2x = 24), with few exceptions of triploids (2n = 3x = 36) lilies such as *L. tigrinum* (syn. *L. lancifolium*) (Noda 1978; Kim *et al.* 2006). However, in several species aneuploids were found with additional chromosomes or chromosome fragments (Stewart 1943). The species of the genus *Lilium* have

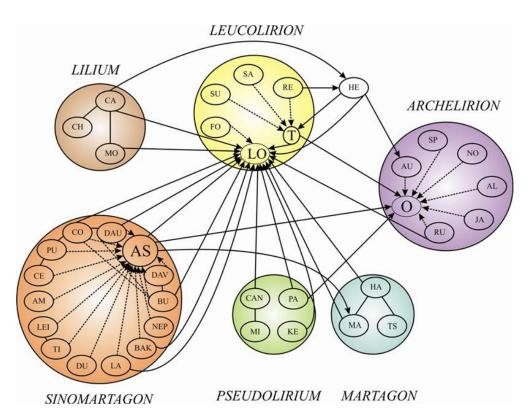


Fig. 2 Crossing polygon of the genus *Lilium* including all the successful crosses of species between different sections of the genus *Lilium* developed at Plant Research International, Wageningen University and Research Centre, The Netherlands. In this figure, the connection between the Asiatic, Trumpet, and Oriental hybrid groups (large circles) are shown by solid lines. In successful intra-sectional crosses between species (ellipses) of different sections (large circles) the arrows point towards the female parent. The dotted lines within each section pointed (arrow heads) towards the main section (AS, O, LO and T). Abbreviations: AL: *L. alexandrae*; AM: *L. amabile*; AMO: *L. amoenum*; AS: Asiatic hybrids; AU: *L. auratum*; BAK: *L. bakerianum*; BU: *L. bulbiferum*; CA: *L. candidum*; CAN: *L. canadense*; CE: *L. cernuum*; CH: *L. chalcedonicum*; CO: *L. concolor*; DAU: *L. dauricum*; DAV: *L. davidii*; DU: *L. duchartrei*; FO: *L. formosanum*; HA: *L. hansonii*; HE: *L. henryi*; JA: *L. japonicum*; KE: *L. kelloggii*, LA: *L. lankongense*; LEI: *L. leichtlinii*; LO: *L. longiflorum*; LOP: *L. lophophorum* MA: *L. martagon*; MAC: *L. macklinae* MI: *L. michiganense*; MO: *L. monadelphum*; NEP: *L. nepalense*; NO: *L. nobilissimum*; OXY: *L. oxypetalum*; O: Oriental hybrids; PA: *L. pardalinum*; PU: *L. pumilum*; RE: *L. regale*; RU: *L. rubellum*; SA: *L. sargentiae*; SEM: *L. sempervivoideum*; SP: *L. speciosum*; SU: *L. sulphureum*; T: trumpet hybrids, TI: *L. tigrinum*; TS: *L. tsingtauense* (Khan 2009).

probably the largest genomes among plants, almost a 250fold larger amount of DNA than the Arabidopsis genome (Bennett and Smith 1976, 1991; Bennett et al. 2003; Leitch et al. 2007). Lilium chromosomes are exceptionally large and have proved to be outstanding material for cytogenetic research for more than a century. Since Strasburger's paper on the chromosomes of Lilium (Strasburger 1880), many studies have been published on the morphology of lily chromosomes. For example, basic studies on chromosome identification and karyotype analysis (Stewart 1947; Noda 1991), chiasma formation and crossing-over (Mather 1940; Brown and Zohary 1955; Fogwill 1958), and time and duration of female meiosis (Bennett and Stern 1975) were conducted. Later on, different techniques for longitudinal differentiation of chromosomes such as C- and Q banding were used to study the chromosome structure of different Lilium species (Holm 1976; Von Kalm and Smyth 1984; Smyth et al. 1989). Silver staining has been used for detecting nucleolar organizing regions (Ag-NORs) (Von Kalm and Smyth 1980, 1984; Smyth et al. 1989, 1991). Detailed karyotypes have been constructed for many lily species and cultivars on the basis of chromosome arm lengths, C-banding, AgNO₃ staining, fluorescence banding (PI-DAPI, CMA₃), together with fluorescence in situ hybridization (FISH) with the 5S and 45S rDNA sequences as probes (Lim et al. 2001b; Siljak-Yakovlev et al. 2003; Marasek et al. 2005).

The karyotype is the phenotypic aspect of the chromosome complement as seen at mitotic metaphase. Comparative karyotype analysis of related species has traditionally been used to describe patterns and directions of chromosomal evolution within a group and to infer the evolutionary role that such karyotype changes may have played (Zhang et al. 2008). A description of the karyotype typically includes the chromosome number, the absolute and/or relative length of chromosomes (reflecting genome size), the position of primary and secondary constrictions (Levan et al. 1964), the distribution of material with different staining properties (Stebbins 1971; Stace 2000; Levin 2002; Lysak and Lexer 2006) and the degree of symmetry. A symmetrical karyotype is characterized by mainly metacentric and sub-metacentric chromosomes of approximately equal size. Changes leading to an asymmetric karyotype can arise by shifts in centromere position towards the telomere (intrachromosomal) and/or by the addition or deletion of chromatin from some but not all chromosomes, leading to differences in size between the largest and smallest chromosomes (interchromosomal). Different cytogenetic studies have been made in Lilium species; for example, Siljak-Yakovlev et al. (2003) studied three related and taxonomically close diploid species of the genus Lilium (L. pyrenaicum, L. pomponium and L. carniolicum), for chromosomal differentiation, using fluorochrome banding and fluorescence in situ hybridization (FISH), and for genome size and GC (guanine and cytosine) percentage using flow cytometry. Muratović et al. (2005) used different cytogenetic techniques for interspecific differentiation between L. bosniacum and L. carniolicum. Recently a large-scale analysis of karyotype was done to determine the patterns of chromosome evolution in the family Liliaceae (Peruzzi et al. 2009). Sultana et al. (2010) employed FISH and GISH approaches to elucidate inter-specific relationships among wild Lilium species distributed in Korea. It was found that 5S rDNA site was located adjacent to 45S rDNA in L. distichum, L. hansonii, and L. tsingtauense. Furthermore, GISH analysis using genomic DNA probes detected strong hybridization of

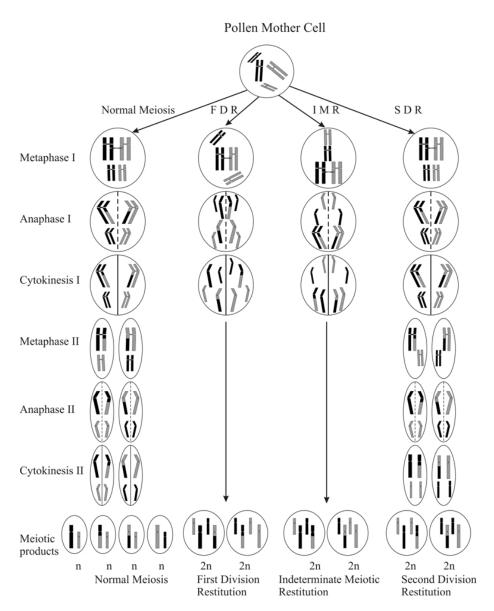


Fig. 3 An illustration of the meiotic process and three restitution mechanisms of 2*n* gametes formation in interspecific lily hybrids. The black and gray chromosomes represent Longiflorum and Asiatic genomes respectively.

genomes between diploid and triploid *L. lancifolium* (syn. *L. tigrinum*) species, demonstrating that triploid plants were derived from diploid parents.

MEIOSIS AND CYTOGENETIC EVALUATION OF 2N GAMETE FORMATION IN INTERSPECIFIC LILY HYBRIDS

Chromosome pairing, crossing-over and the distribution of chromosomes are the most important events during meiosis (Sybenga 1975). The outcome of these events leads to the formation of different types of gametes in interspecific lily hybrids. Despite the obvious genetic differentiation of chromosomes of these lily hybrids, homoeologous chromosomes occasionally pair and recombine in meiosis (Lim *et al.* 2001a; Barba-Gonzalez *et al.* 2004; Zhou 2007). Recently it was found that in diploid F_1 interspecific LA hybrids the meiosis seems to be regular, with a high frequency of bivalent formation (Zhou 2007). This normal meiosis resulted in the formation of diploid BC₁ progenies with homoeologous recombination (Khan *et al.* 2009b). Despite regular meiosis their fertility is still to be investigated further.

The products of meiosis are dependent on chromosome pairing at metaphase I and chromosome distribution at anaphase I. If all of the homoeologous chromosomes pair then normal meiosis occurs and four haploid gametes are produced. When homoeologous chromosomes fail to pair, first division restitution (FDR) can occur resulting in two 2n FDR gametes formation. In case of second division restitution (SDR) first meiotic division occurs normally i.e., chromosomes divide reductionally and cytokinesis occurs giving rise to two SDR, 2n gametes. However, if some of the bivalents disjoin reductionally and some of the univalents divide equationally at anaphase I, such meiosis leads to indeterminate meiotic restitution (IMR) and produces two 2n IMR gametes. These three types of gametes have been reported in lily interspecific hybrids (Lim *et al.* 2001a, 2004). The mechanism of 2n gamete formation with a single pair of chromosome assortment is illustrated in the **Fig. 3**.

2n gametes are useful for different reasons. They are used to overcome F₁ sterility. But more importantly, the use of 2n gametes can facilitate intergenomic recombination in the subsequent progenies. Because in lily interspecific hybrids FDR, SDR and IMR occur, the resulting genetic consequences of using 2n gametes will be different. One of the important pre-requisites for genetic variation is the occurrence of intergenomic recombination. Thus, in the absence of intergenomic recombination, an allotetraploid gives rise to identical 2n gametes without any potential for genetic variation. On the contrary, intergenomic recombination is most likely to occur in the diploid hybrid during restitutional meiosis and has the potential to produce considerable genetic variation as illustrated in **Fig 3**. In the case of FDR and IMR derived triploids it is possible to achieve homozygosity for the recessive loci (nulliplex condition). In case of FDR when there is a single crossover, then heterozygosity is attained to the proximal segment and homozygosity retained in the distal segment. In case of SDR, the homozygosity for the proximal segment while heterozygosity retained in the distal segment (**Fig. 3**).

It was found that most of the LA and OA hybrids have possibilities to produce a high frequency of an uploid gametes and a relatively small amount of balanced 2ngametes. However few LA hybrids were shown to produce *n* gametes as well (Khan *et al.* 2009a). This high percentage of an uploid gametes is probably responsible for the sterility of the F₁ hybrids. Based on the homoeologous distribution at anaphase I, the F₁ LA hybrids have more potential to produce IMR 2n gametes than FDR 2n gametes (Zhou 2007). However, it was found that most of the BC₁ progenies result from FDR 2n gametes and less from IMR 2ngametes (Lim *et al.* 2001a; Barba-Gonzalez *et al.* 2005a; Zhou *et al.* 2008). It might be argued that FDR 2n gametes have better viability than IMR 2n gametes due to the balanced chromosomal composition.

Production of 2n gametes is influenced by environmental factors like temperature (Bretagnolle and Thompson 1995; Ramsey and Schemske 1998) and their production can be enhanced by using certain chemicals like colchicine (Wu *et al.* 2007) or treating flower buds with N₂O (Barba-Gonzalez *et al.* 2006; Akutsu *et al.* 2007). More recently, Kitamura *et al.* (2009) found that N₂O mediates polyploidization by inhibiting microtubule polymerization, but not actin filament formation, during microsporocyte meiosis in *Lilium*.

MOLECULAR CYTOGENETIC APPROACH IN LILIUM BREEDING

The F₁ hybrids that display attractive combinations of parental characteristics are used for selection and successive stabilization of hybrid genomes by employing intercross or backcross strategies. Some of the resulting genotypes, which are of interspecific origin, have already been registered as cultivars. The ability to produce interspecific hybrids between L. longiflorum \times Asiatic (LA), Oriental \times Asiatic (OA), Oriental × Trumpet (OT), and L. longiflorum × Oriental (LO) and the commercial success of these interspecific hybrids stimulated research on the structure and behavior of their genomes. The genetic material of Lilium can be investigated in detail by using molecular cytogenetic techniques such as fluorescence in situ hybridization (FISH) and genomic in situ hybridization (GISH) by applying specific DNA sequences as probes (Schwarzacher 2003) or total genomic DNA as probes (Schwarzacher et al. 1989), respectively. Due to the fact that the genomes of interspecific lily hybrids are distant enough at the DNA level, GISH technique enables the discrimination of parental genomes in hybrids and identification of the sites of genomic recombination (Marasek et al. 2004; Barba-Gonzalez et al. 2005a, 2005b; Zhou et al. 2008). Chromosome banding and FISH have been applied for identification of particular chromosomes and karyotype construction of L. longiflorum and L. rubellum (Lim et al. 2001b). GISH has been used extensively in lily to recognize the three most common genomes of Lilium viz. Longiflorum (L), Asiatic (A) and Oriental (O) and to study the recombinant chromosomes in the BC1 and BC2 progenies of LA and OA hybrids (Karlov et al. 1999; Lim and Van Tuyl 2002; Lim et al. 2003; Barba-Gonzalez et al. 2004, 2005b; Zhou et al. 2008). Furthermore, this technique is also employed to study the mechanisms of 2n gamete formation in interspecific hybrids of LA and OA (Lim et al. 2001a; Barba-Gonzalez et al. 2004, 2005a). GISH has been successfully employed to determine the potential of analytic breeding in interspecific lily LA hybrids (Khan et al. 2009a). Recently, Khan et al. (2009a) constructed a chromosomal recombination map of three genomes of lilies (Longiflorum, Asiatic and Oriental)

based on GISH analysis. So the characterization of genome composition by GISH may play an important role in selecting potentially useful hybrids during early stages of breeding. Moreover, the high frequency of intergenomic recombination can be detected by GISH in interspecific lily hybrids. This method is an attractive tool for introgression breeding and cytogenetic mapping of traits of interest.

In crosses involving a diploid F_1 hybrid that produces 2n gametes with a diploid cultivar that produces normal ngametes, the progeny is expected to be triploid. In crosses involving both parents producing 2n gametes, tetraploid progeny is possible. Analyses of the progeny of LA hybrids producing functional 2n gametes, obtained by crosses with diploid Asiatic (A) cultivars, showed that most of the progeny obtained was triploid as expected and considerable amounts of intergenomic recombination had occurred (Lim et al. 2003; Zhou et al. 2008). Based on GISH analysis it was found that BC1 progenies in LA hybrids obtained from functional 2n gametes exhibited more homoeologous recombination as compared to the progenies obtained by somatic chromosome doubling to overcome F_1 sterility (Lim et al. 2001a). Similarly, when OA hybrids producing functional 2n gametes were backcrossed with diploid Asiatic cultivars they also produced triploid progenies with a certain amount of intergenomic recombination (Barba-Gonzalez et al. 2005a). Generally such allotriploid hybrids cannot be used in breeding because of their sterility. However, it has been demonstrated that some triploid hybrids can produce an euploid and euploid (x, 2x and 3x) gametes and have been successfully used to produce progenies in many different interspecific lily hybrids (Lim et al. 2003; Barba-Gonzalez et al. 2006; Proscevičius et al. 2007; Khan et al. 2009a). Furthermore, triploid hybrids might have contributed to the origin of a majority of new polyploids in nature (Husband 2004). In the case of Lilium, triploid ALA hybrids derived from 2n gametes, were successfully used in crosses and it has been shown that the recombinant chromosomes can be transmitted to the progeny. Crosses of these triploids with diploids and tetraploids produced aneuploid or near diploid and pentaploid progenies, respectively (Lim et al. 2003). Khan et al. (2009b) also used triploid LA hybrids obtained from functional 2n gametes and crossed with a diploid Asiatic cultivar. Here in case of 3x - 2x and in the reciprocal cross (2x - 3x), diploid progenies were obtained indicating the production of balanced n gametes by triploid cultivars. Obviously, in diploids obtained from 2x -3x crosses one should expect the occurrence of genotypes with alien chromosome additions as well as substitutions which are valuable for creating novel genetic variation. Thus, the creation of polyploids from the progenies of such hybrids obtained from crosses between the species from different sections with the use of 2n gametes might have been rewarding with a higher degree of genetic variation.

AN ILLUSTRATIVE EXAMPLE OF INTROGRESSION BREEDING

An attractive aspect that has emerged in recent years is the prospect of breeding lily at the diploid level in spite of the hybrids being of interspecific origin (Khan *et al.* 2009b). It was found that some F_1 hybrids not only produced 2n gametes but also normal *n* gametes. This provides unique opportunities for generating allotriploid (2n = 3x = 36) as well as diploid (2n = 2x = 24) BC₁ progenies from back-crossing LA hybrids to Asiatic parents. Some diploid and triploid BC LA hybrids also had normal meiosis and gave rise to *n* gametes. The initial attempts indicated that it might be possible to generate fairly large numbers of diploid BC₁ and BC₂ progenies from the LA hybrids. **Fig. 4** shows the diploid, triploid LA and triploid OA hybrids obtained from the functional *n* and 2n gametes.

Intergenomic recombination and introgression was also estimated in the progeny of sib-mated LA hybrids (Khan *et al.* 2010). In this case both parents had contributed gametes with the somatic number of chromosomes (i.e., 2n - 2n).

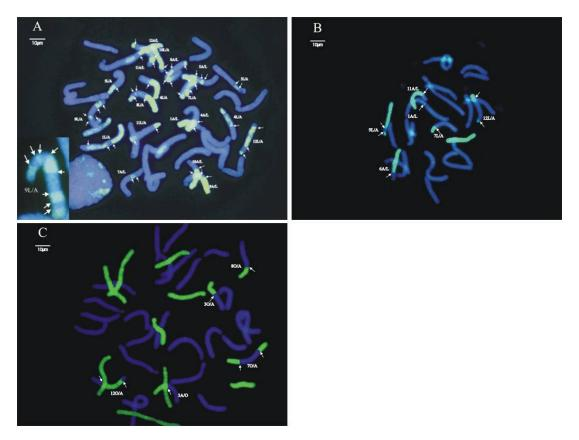


Fig. 4 Somatic metaphase chromosomes of BC1 progenies of LA and OA hybrids showing recombination sites on different chromosomes after GISH (arrows). (A) A triploid (2n = 3x = 36) BC₁ progeny of LA hybrid (LAA, 066994-3) with 49 recombination sites (arrows). Inset: a recombinant chromosome showing 8 recombination sites in BC1 LA hybrid (062071-2). (B) A diploid (2n = 2x = 24) BC₁ progeny of LA hybrid (LAA, 066828-5) with 8 recombination sites (arrows). (C) A triploid (2n = 3x = 36) BC₁ progeny of OA hybrid (AOA, 022605-24) with 7 recombination sites (arrows). Blue colour represents the Asiatic genome while green colour indicates the Longiflorum genomes. Reproduced from Khan N, Barba-Gonzalez R, Ramanna MS, Visser RGF, Van Tuyl JM (2009a) Construction of chromosomal recombination maps of three genomes of lilies (*Lilium*) based on GISH analysis. *Genome* 52, 238-251, ©2009, with kind permission of Canadian Science Publishing (NRC Research Press), Ottawa.

GISH was applied to access the intergenomic recombination in the resulted progenies. Based on these results it is revealed that bilateral sexual polyploidization through 2ngametes could successfully be carried out in interspecific lily (*Lilium*) hybrids to produce allotetraploid genotypes. Such tetraploids were obtained for the first time in interspecific lily hybrids. Being allotetraploids, they are expected to be fertile and be used repeatedly in crossing to get tetraploid or triploid progenies by overcoming the disadvantage of restoring fertility using various spindle inhibitors like oryzalin and colchicine (Van Tuyl *et al.* 1992) which promotes autosyndetic chromosome pairing amongst the parental genomes.

CYTOGENETIC MAPPING OF DIFFERENT LILY GENOMES

In Lilium, unfortunately there are no complete single or double chromosome substitution lines available (Lim et al. 2003; Barba-Gonzalez et al. 2006; Xie et al. 2010) which would permit comprehensive studies of the genetic control of desirable horticultural characters except in few cases. Furthermore, the molecular mapping in Lilium is hindered by its large genome which is mostly comprised of highly repetitive DNA sequences (Bennett et al. 2003; Leitch et al. 2007). So no high density genetic and physical maps are available to localize the genes or markers linked to such genes for specific traits. However, Shahin et al. (2011) have developed a molecular map including map positions of quantitative trait loci (QTL) for various ornamental traits and diseases resistances. Khan et al. (2009a) investigated that manipulation of genomes in lily could be facilitated by molecular cytogenetic techniques of individual chromosomes. The potential of 2n gametes in interspecific lily hybrids, considerable frequency of homoeologous recombination and easy discrimination of parental genomes in hybrids by GISH created a new strategy for mapping, called 'the cytomolecular mapping'. Based on GISH, recombination sites were identified in BC progenies LA and OA hybrids and were mapped on 12 different chromosomes in the A, L and O genomes (Fig. 5). The availability of crossing over points, which are also called recombination sites, permits comprehensive studies of the chromosomal recombination and the localization of the introgressed segments in different backgrounds of interspecific lily hybrids. In this study mostly triploid progenies derived from functional 2ngametes with recombinant chromosomes were mapped. It was found that recombination sites were asymmetrically distributed on different chromosomes of three genomes. Furthermore, Hwang et al. (2010) reported the construction of a chromosome 1 specific library of L. tigrinum. As such, the essential components needed to integrate the physical and genetic map become available.

CONCLUSION AND FUTURE PERSPECTIVES

An extensive molecular cytogenetic approach has been done to elucidate the genome composition of lily hybrids as well as the nature of the production of 2n gametes and ability of the homoeologous chromosomes to pair and recombine. As the hybrids consist of distantly related species, the parental genomes can be easily discriminated by GISH. This means that every single recombination event can be visualized and as such, easily perpetuated for detailed analyses (Khan *et al.* 2009a). This system is not so commonly available in any other plant species. Therefore, it may be expected that cytogenetics of lily hybrids will remain in the center of attention of lily breeders as well as scientists for

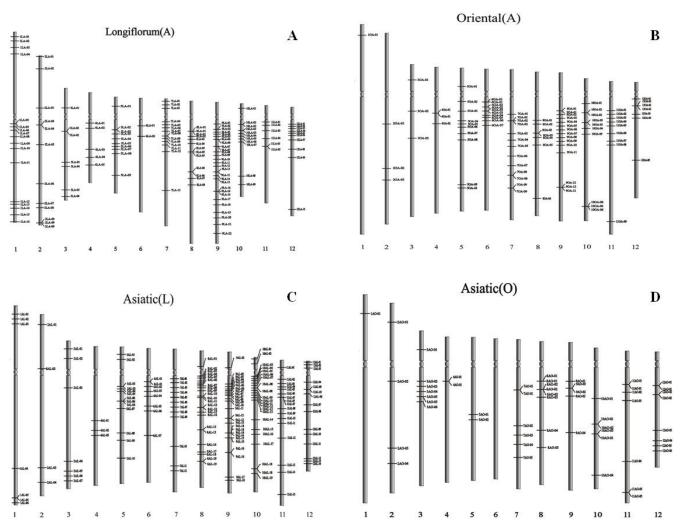


Fig. 5 Four chromosomal recombination maps resulting from the analysis of BC progenies of LA and OA hybrids. (A) Longiflorum (A); (B) Oriental (A) (C) Asiatic (L) and (D) Asiatic (O)- the recombination partner in each is given in parenthesis. Reproduced from Khan N, Barba-Gonzalez R, Ramanna MS, Visser RGF, Van Tuyl JM (2009a) Construction of chromosomal recombination maps of three genomes of lilies (*Lilium*) based on GISH analysis. *Genome* 52, 238-251, ©2009, with kind permission of Canadian Science Publishing (NRC Research Press), Ottawa.

fundamental research. As some of the F_1 intersectional hybrids facilitates intergenomic recombination leading to genetic variation and generate polyploids with introgressed chromosome segments. There is a need to explore more F_1 hybrids producing 2n gametes. Furthermore, the diploid and triploid BC₁ progenies could be readily used for further crosses and the recombinant chromosomes will be transmitted to the progeny assuring introgression of the alien chromosomes or chromosome segments. However, the impact of lily hybrids and progress in their breeding contrasts with a rather poor knowledge of their genome structure and behavior on a molecular basis. Lily may require advanced tools of genomics and biotechnology for its genomic structure analysis.

REFERENCES

- Akutsu M, Kitamura S, Toda R, Miyajima I, Okazaki K (2007) Production of 2n pollen of Asiatic hybrid lilies by nitrous oxide treatment. *Euphytica* 155, 143-152
- Barba-Gonzalez R, Lokker BH, Lim K-B, Ramanna MS, Van Tuyl JM (2004) Use of 2n gametes for the production of sexual polyploids from sterile Oriental × Asiatic hybrids of lilies (*Lilium*). Theoretical and Applied Genetics 109, 1125-1132
- **Barba-Gonzalez R, Lim K-B, Ramanna MS, Visser RGF, Van Tuyl JM** (2005a) Occurrence of 2*n* gametes in the F₁ hybrids of Oriental × Asiatic lilies (*Lilium*): Relevance to intergenomic recombination and backcrossing. *Euphytica* **143**, 67-73
- Barba-Gonzalez R, Miller CT, Ramanna MS, Van Tuyl JM (2006) Nitrous oxide (N₂O) induces 2n gametes in sterile F₁ hybrids of Oriental × Asiatic lilies (*Lilium*) and leads to intergenomic recombination. *Euphytica* 148, 303-309

- **Barba-Gonzalez R, Ramanna MS, Visser RGF, Van Tuyl JM** (2005b) Intergenomic recombination in F_1 lily hybrids (*Lilium*) and its significance for genetic variation in the BC₁ progenies as revealed by GISH and FISH. *Genome* **48**, 884-894
- Bennett MD, Stern H (1975) The time and duration of female meiosis in Lilium. Proceedings in Royal Society London Series B, Biological Sciences 188, 459-475
- Bennett MD, Smith JB (1976) Nuclear DNA amounts in angiosperms. Philosophical Transactions of the Royal Society of London Series B 274, 227-274
- Bennett MD, Smith JB (1991) Nuclear DNA amounts in angiosperms. Philosophical Transactions of the Royal Society of London Series B 334, 309-345
- Bennett MD, Leitch IJ, Price HJ, Johnston JS (2003) Comparisons with Caenorhabditis (~100 Mb) and Drosophila (~175 Mb) using flow cytometry show genome size in Arabidopsis to be ~157 Mb and thus ~25% larger than the Arabidopsis genome initiative estimate of ~125 Mb. Annals of Botany 91, 547-557
- Bretagnolle F, Thompson JD (1995) Gametes with the somatic chromosome number: Mechanisms of their formation and role in the evolution of autopolyploid plants. *New Phytologist* **129**, 1-22
- Brown SW, Zohary D (1955) The relationship of chiasmata and crossing over in *Lilium formosanum. Genetics* **40**, 832-849
- Comber HF (1949) A new classification of genus *Lilium. Lily Yearbook, Royal Horticulture Society* **13**, 86-105
- De Jong PC (1974) Some notes on the evolution of lilies. Lily Yearbook, North American Lily Society 27, 23-28
- Fogwill M (1958) Differences in crossing over and chromosome size in the sex cells of *Lilium* and *Fritillaria*. Chromosoma 9, 493-504
- Holm PB (1976) The C and Q banding patterns of the chromosomes of *Lilium* longiflorum (thunb.). Carl Research Communication **41**, 217-224
- Husband BC (2004) The role of triploid hybrids in the evolutionary dynamics of mixed-ploidy populations. *Biological Journal of Linnean Society* 82, 537-546
- Hwang YJ, Ahn IS, Park IS, Lim KB, Kang SY (2010) Construction of chromosome #1 specific library of *Lilium tigrinum*. Acta Horticulturae 855,

143-148

- Karlov GI, Khrustaleva LI, Lim KB, Van Tuyl JM (1999) Homoeologous recombination in 2n-gamete producing interspecific hybrids of *Lilium* (Liliaceae) studied by genomic *in situ* hybridization (GISH). *Genome* 42, 681-686
- Khan N (2009) A molecular cytogenetic study of intergenomic recombination and introgression of chromosomal segments in lilies (*Lilium*). PhD thesis, Wageningen University, 121 pp
- Khan N, Barba-Gonzalez R, Ramanna MS, Visser RGF, Van Tuyl JM (2009a) Construction of chromosomal recombination maps of three genomes of lilies (*Lilium*) based on GISH analysis. *Genome* **52**, 238-251
- Khan N, Zhou S, Ramanna MS, Arens P, Herrera J, Visser RGF, Van Tuyl JM (2009b) Potential for analytic breeding in allopolyploids: An illustration from Longiflorum × Asiatic hybrid lilies (*Lilium*). *Euphytica* 166, 399-409
- Khan N, Barba-Gonzalez R, Ramanna MS, Arens A, Visser RGF, Van Tuyl JM (2010) Relevance of unilateral and bilateral sexual polyploidization in relation to intergenomic recombination and introgression in *Lilium* species hybrids. *Euphytica* 102, 157-173
- Kim JH, Kyung HY, Choi YS, Lee JK, Hiramatsu M, Okubo H (2006) Geographic distribution and habitat differentiation in diploid and triploid *Lilium* lancifolium of South Korea. Journal of Faculty of Agriculture, Kyushu University 51, 239-243
- Kitamura S, Akutsu M, Okazaki K (2009) Mechanism of action of nitrous oxide gas applied as a polyploidizing agent during meiosis in lilies. *Sexual Plant Reproduction* 22, 9-14
- Leitch IJ, Beaulieu JM, Cheung K, Hanson L, Lysak MA, Fay MF (2007) Punctuated genome size evolution in Liliaceae. *Journal of Evolutionary Biology* 20, 2296-2308
- Leslie AC (1982-2005) The international lily register (including supplements). The Royal Horticulture Society, London (http://www.lilyregister.com/)
- Levan A, Fredga K, Sandbegr AA (1964) Nomenclature for centromeric position on chromosomes. *Hereditas* 52, 201-220
- Levin DA (2002) The Role of Chromosome Change in Plant Evolution, Oxford University Press New York, 240 pp
- Lim K-B, Ramanna MS, De Jong JH, Jacobsen E, Van Tuyl JM (2001a) Indeterminate meiotic restitution (IMR): A novel type of meiotic nuclear restitution mechanism detected in interspecific lily hybrids by GISH. *Theoretical and Applied Genetics* **103**, 219-230
- Lim K-B, Wennekes J, De Jong JH, Jacobsen E, Van Tuyl JM (2001b) Karyotype analysis of *Lilium longiflorum* and *Lilium rubellum* by chromosome banding and fluorescence *in situ* hybridization. *Genome* 44, 911-918
- Lim K-B, Van Tuyl JM (2002) Identification of parental chromosomes and detection of ribosomal DNA sequences in interspecific hybrids of *Lilium* revealed by multicolor *in situ* hybridization. *Acta Horticulturae* 570, 403-408
- Lim K-B, Ramanna MS, Jacobsen E, Van Tuyl JM (2003) Evaluation of BC₂ progenies derived from 3x-2x and 3x-4x crosses of *Lilium* hybrids: A GISH analysis. *Theoretical and Applied Genetics* 106, 568-574
- Lim K-B, Shen T-M, Barba-Gonzalez R, Ramanna MS, Van Tuyl JM (2004) Occurrence of SDR 2n-gametes in Lilium hybrids. Breeding Science 54, 13-18
- Lim K-B, Barba-Gonzalez R, Zhou S, Ramanna MS, Van Tuyl JM (2008) Interspecific hybridization in lily (*Lilium*): Taxonomic and commercial aspects of using species hybrids in breeding. In: Teixeira da Silva JA (Ed) *Floriculture, Ornamental and Plant Biotechnology: Advances and Topical Issues* (1st Edn, Vol V), Global Science Book, Isleworth, UK, pp 146-151
- Lysak MA, Lexer C (2006) Towards the era of comparative evolutionary genomics in Brassicaceae. *Plant Systematics and Evolution* 259, 175-198
- Marasek A, Hasterok R, Wiejacha K, Orlikowska T (2004) Determination by GISH and FISH of hybrid status in *Lilium. Hereditas* 140, 1-7
- Marasek A, Sliwinska E, Orlikowska T (2005) Cytogenetic analysis of eight lily genotypes. Caryologia 59, 359-366
- Mather K (1940) The determination of position in crossing-over. III. The evidence of metaphase chiasmata. *Journal of Genetics* 39, 205-223
- McRae EA (1990) American lily hybridizing-an historical review. In: Hayward AF (Ed) *Lilies and Related Plants, Supplement 1990*. Proceedings of the 5th international Lily Conference, London, 18-20 July 1989. *Royal Horticulture Society Lily*, pp 29-40
- McRae EA (1998) Oriental Lily Hybrids in Lilies; A Guide for Growers and Collectors, Timber Press, Portland, Oregon, pp 239-257
- Muratović E, Bogunić F, Soljan D, Siljak-Yakovlev S (2005) Does Lilium bosniacum merit species rank? A classical and molecular cytogenetic analysis. Plant Systematics and Evolution 252, 97-109
- Noda S (1978) Chromosomes of diploid and triploid forms found in the natural population of tiger lily in *Tsushima*. *Botanical Magazine Tokyo* **91**, 279-283
- Noda S (1991) Chromosomal variation and evolution in the genus *Lilium*. In: Tsuchiya T, Gupta PK (Eds) *Chromosome Engineering in Plants: Genetics, Breeding, Evolution. Part B,* Elsevier, Amsterdam, pp 507-524
- Peruzzi L, Leitch IJ, Caparelli KF (2009) Chromosome diversity and evolution in Liliaceae. Annals of Botany 103, 459-475
- Proscevičius J, Rančelienė V, Dambrauskaitė D (2007) Cytogenetic analysis of progeny derived from allotriploid inter-specific hybrids of *Lilium. Biologija* 53, 8-12

Ramsey J, Schemske DW (1998) Pathways, mechanisms and rates of poly-

ploid formation in flowering plants. Annual Review of Ecology and Systematics 98, 467-501

- Schwarzacher T (2003) DNA, chromosomes, and *in situ* hybridization. *Genome* **46**, 953-962
- Schwarzacher T, Leitch AR, Bennett MD, Heslop-Harrison JS (1989) In situ localization of parental genomes in a wide hybrid. Annals of Botany 64, 315-324
- Shahin A, Arens P, Van Heusden AW, Van Der Linden G, Van Kaauwen M, Khan N, Schouten HJ, Van De Weg WE, Visser RGF, Van Tuyl JM (2011) Genetic mapping in *Lilium*: Mapping of major genes and QTL for several ornamental traits and disease resistances. *Plant Breeding* 130, 372-382
- Siljak-Yakovlev S, Peccenini S, Muratović E, Zoldoš, V, Robin O, Vallès J (2003) Chromosomal differentiation and genome size in three European mountain *Lilium* species. *Plant Systematics and Evolution* 236, 165-173
- Smyth DR, Kongsuwan K, Wisudharomn S (1989) A survey of C-band patterns in chromosomes of *Lilium* (Liliaceae). *Plant Systematics and Evolution* 163, 53-69
- Smyth DR, Kongsuwan K, Wisudharomn S (1991) A survey of C-band patterns in chromosomes of *Lilium* (Liliaceae). *The Lily Yearbook; North American Lily Society* 44, 107-118
- Stace HM (2000) Cytoevolution in the genus Calotis R. Br. (Compositae: Astereae). Australian Journal of Botany 26, 287-307
- Stebbins GL (1971) Chromosomal Evolution in Higher Plants, Arnold, London, 216 pp
- Stewart RN (1943) Occurrence of aneuploids in *Lilium. Botanical Gazette* 105, 620-626
- Stewart RN (1947) The morphology of somatic chromosomes in Lilium. American Journal of Botany 34, 9-26
- Straathof TP, Van Tuyl JM (1994) Genetic variation in resistance to Fusarium oxysporum f. sp lilii in the genus Lilium. Annals of Applied Biology 125, 61-72
- Straathof TP, Löffler HJM (1994a) Resistance to Fusarium oxysporum at different developmental stages of Asiatic hybrid lilies. Journal of American Horticultural Society 119, 1068-1072
- Straathof TP, Löffler HJM (1994b) Screening for *Fusarium* resistance in seedling populations of Asiatic hybrid lily. *Euphytica* **78**, 43-51
- Strasburger E (1880) Zellbildung und Zelltheilung (3rd Edn), Fischer Verlag, Jena
- Sultana S, Lee S-H, Bang J-W, Choi H-W (2010) Physical mapping of rRNA gene loci and inter-specific relationships in wild *Lilium* distributed in Korea. *Journal of Plant Biology* 53, 433-443
- Sybenga J (1975) Meiotic Configuration: A Source of Information for Estimating Genetic Parameters, Springer-Verlag, Berlin
- Von Kalm L, Smyth D (1980) Silver staining test of nucleolar suppression in the *Lilium* hybrid Black Beauty. *Experimental Cell Research* 129, 481-485
- Von Kalm L, Smyth DR (1984) Ribosomal RNA genes and the substructure of nucleolar organizing regions in *Lilium. Genome* 26, 158-166
- Van Tuyl JM, De Vries JN, Bino RJ, Kwakkenbos AAM (1989a) Identification of 2n-pollen producing interspecific hybrids of *Lilium* using flow cytometry. *Cytologia* 54, 737-745
- Van Tuyl JM, Van de Sande K, Van Diën MP, Straathof ThP, Van Holsteijn HMC (1989b) Overcoming interspecific crossing barriers in *Lilium* by ovary and embryo culture. *Acta Horticulturae* 266, 317-322
- Van Tuyl JM, Van Dien MP, Van Creij MGM, Van Kleinwee TCM, Franken J, Bino RJ (1991) Application of *in vitro* pollination, ovary culture, ovule culture and embryo rescue for overcoming incongruity barriers in interspecific *Lilium* crosses. *Plant Sciences* 74, 115-126
- Van Tuyl JM, Meijer B, Van Dien MP (1992) The use of oryzalin as an alternative for colchicine in *in-vitro* chromosome doubling of *Lilium*. The Lily Yearbook of North American Lily Society 43, 19-22
- Van Tuyl JM, Chung M-Y, Chung J-D, Lim K-B (2002) Introgression with Lilium hybrids: Introgression studies with the GISH method on L. longiflorum × Asiatic, L. longiflorum × L. rubellum and L. auratum × L. henryi The lily yearbook. North American Lily Society 55, 17-22, 70-72
- Woodcock HBD, Stern WT (1950) Lilies of the World. Their Cultivation and Classification, Country Life Ltd., London, 431 pp
- Wu H, Zheng S, He Y, Yan G Bi Y, Zhu Y (2007) Diploid female gametes induced by colchicine in Oriental lilies. *Scientia Horticulturae* 114, 50-53
- Xie S, Khan N, Ramanna MS, Arens P, Marasek A, Niu L, Van Tuyl JM (2010) An assessment of chromosomal rearrangements in neopolyploids of *Lilium* hybrids. *Genome* 53, 439-446
- Zhang P, Li P, Friebe B, Gill BS (2008) The origin of a "Zebra" chromosome in wheat suggests nonhomologous recombination as a novel mechanism for new chromosome evolution and step changes in chromosome number. *Genetics* **179**, 1169-1177
- Zhou S (2007) Intergenomic recombination and introgression breeding in Longiflorum × Asiatic lilies, PhD-thesis, Wageningen University, 111 pp
- Zhou S, Ramanna MS, Visser RGF, Van Tuyl JM (2008) Genome composition of triploid lily cultivars derived from sexual polyploidization of Longiflorum × Asiatic hybrids (*Lilium*). *Euphytica* 160, 207-215