

Growth, Essential Oil Content and Antimicrobial Activity of Basil Influenced by Nitrogen Fertiliser and Plant Density

Oyeboade Adebayo* • Rukkayah Aminu-Taiwo • Esther Adesegun

Spices Research Programme, National Horticultural Research Institute, P.M.B 5432, Idi Ishin, Ibadan, Nigeria Corresponding author: * akinboade2005@yahoo.com

ABSTRACT

A field experiment was conducted to investigate the effect of different nitrogen (N) rates and plant densities on vegetative growth, yield and essential oil content of basil (*Ocimum basilicum* L.). Three N rates (0, 60 or 120 kg N ha⁻¹) and three plant densities (6,250, 12,500 and 25,000 plants/ha) were assigned to main plots and sub-plots respectively in a split plot design with three replications. Basil essential oil was further evaluated for its *in vitro* effect on *Meloidogyne incognita* and *Fusarium oxysporum*. N fertilization up to 120 kg ha⁻¹ significantly (P > 0.05) increased yield of above-ground (40.1 t/ha) and leaf fresh biomass (122.6 t/ha), leaf essential oil yield (9.3%), but it did not affect plant height and the number of branches per plant. The increase in essential oil yield induced by N fertilization was related to leaf biomass. Plant density significantly increased the above-ground biomass yield and the plant N content but did not affect plant height and essential oil content. The highest above-ground biomass yield (47.6 t/ha) and plant nitrogen content (2.7%) were recorded with a density of 25,000 plants/ha. Basil essential oil completely prevented egg hatching in *M. incognita* at all concentrations tested while the mycelium growth of *F. oxysporum* was significantly reduced as oil concentration increased. The lowest mycelium growth of 1.5 mm was recorded on plates with 40% essential oil.

Keywords: above-ground fresh biomass, antifungal, essential oil, Fusarium oxysporum, nematicidal, Meloidogyne incognita, Ocimum basilicum L.

INTRODUCTION

Basil (Ocimum basilicium L.) is a spice of high economic potential due to its numerous uses. The essential oil (EO) is the most important component of the crop and the oil ratio varies between 0.1 and 0.45% based on climate and soil conditions (Olcay and Emine 2004; Chalchat and Ozan 2008; Kimankara et al. 2008; Chang et al. 2009; Soran et al. 2009; Hamid et al. 2011). The EO and oleo-resin may be extracted from leaves or flowers and used for flavouring in liqueurs and for fragrance in perfumes and soaps. However, scientific studies have established that these EOs have potent antioxidant, anti-cancer, anti-viral, and anti-microbial properties (Chiang et al. 2005; Bozin et al. 2006; Manosroi et al. 2006; de Almeida et al. 2007; Koba et al. 2009; Hamid et al. 2011; Hannif et al. 2011). In India, it is traditionally used for supplementary treatment of stress, asthma and diabetes (Dube et al. 1989). It is also used in the treatment of cold, cough and other respiratory infections. In addition, the plant is used as an insecticide, flea and moth repellent (Lopez et al. 2008). This crop of global importance is also a widely consumed spice in Nigeria but its cultivation is neither widespread nor extensive. Production is often restricted to small home gardens. At present, the full potential of the crop for export is yet to be exploited because agronomic practices that influence the quality and quantity of the EO have not yet been studied. Also, many studies have been reported on the effect of basil EO on the growth of human pathogens although there is limited information on their effect on plant pathogenic organisms. Root knot nematode (Meloidogyne spp.) is widely distributed causing severe losses on susceptible crops wherever they are cultivated (Trudgill and Blok 2001). Fusarium oxysporum is a soil-borne pathogen causing severe losses, especially on Solanaceous crops (Tanovic et al. 2007). Control of this pest and pathogen by synthetic chemicals, although effective, is costly, not readily available and frequently environmentally hazardous. This has spurred the search for alternatives to synthetic chemicals. This study therefore aimed to assess the growth and yield performance of basil at different nitrogen (N) rates under different plant densities. It also investigated the toxicity of basil EO on the eggs of *M. incognita* and mycelium growth of *F. oxysporum*.

MATERIALS AND METHODS

The experiment was conducted at the National Horticultural Research Institute (NIHORT), Ibadan, Nigeria in May, 2008. Ibadan is located at 7° 30' N latitude and 3° 54' E longitude with an altitude of 168 masl. The site has an annual minimum and maximum temperature of 21 and 32°C, respectively. Mean monthly relative humidity ranges between 61 and 83%. The soil is a sandy loam; soil characteristics of the experimental plots are presented in **Table 1**.

Experimental design and agronomic practises

The experiment consisted of a factorial combination of three N levels (0, 60, 120 kg N/ha) and three plant densities (6,250, 12,500 and 25,000 plants/ha). Treatments of N levels were assigned to the main plots and plant density to sub-plots in a split plot design with three replications. Each plot size was 2×2 m, while the spacing between plots and blocks was 1 and 2 m, respectively. Seedlings 10 cm in height, previously raised in trays containing a mixture of topsoil and cured poultry manure (1:1) were transplanted into the field. Each plot consisted of 5 rows of basil seedlings.

Data on plant height, number of branches and leaves was monitored weekly on plants in the 3 middle rows, from which plants were harvested to determine the above-ground fresh biomass yield, 49 days after transplanting, at full bloom and analysed for EO production and percentage plant N. This stage is considered to be the most appropriate for commercial harvest of basil

	Table 1 Soil physico-chemical	properties before the experiment.
--	-------------------------------	-----------------------------------

Characteristics	
pН	6.5
Organic carbon (g.kg ⁻¹)	0.88
Total nitrogen (g.kg ⁻¹)	0.94
Available phosphorous (mg.kg ⁻¹)	5.82
Exchangable bases (Cmol.kg ⁻¹)	
Ca	0.09
Mg	0.15
Na	0.04
K	0.09
Exchangable bases	
Effective CEC	0.45
Mn (mg.kg ⁻¹)	28.58
Fe (mg.kg ⁻¹)	8.87
Cu (mg.kg ⁻¹)	0.60
$Zn (mg.kg^{-1})$	2.63
Particle size analysis (g.kg ⁻¹)	
Sand	810
Silt	120
Clay	70

for EO production (Basker and Putievsky 1978). EO yield and composition were determined from 20 g of dried leaves by hydrodistillation (Guenther 1972). Experimental data was statistically analysed by analysis of variance (ANOVA) using SAS PROC GLM (2002) at P < 0.05. Differences between means were assessed using the least significance difference (LSD) test at P < 0.05.

Nematicidal and antifungal activity

This trial was conducted in the laboratory and consisted of four concentrations of basil EO (0, 10, 20, and 40%; v/v). Two treatments were used as control, distilled water (0%) and ethanol control which had 4ml of ethanol, the EO extracting solvent and 16 ml distilled water. M. incognita eggs were extracted from naturally infected Celosia argentea plants. One ml of each concentration was dispensed into a transparent cup containing approximately 50 freshly-laid M. incognita eggs. Percentage egg hatch was measured daily for 10 days. One ml of each concentration was mixed with 9 ml of sterile PDA. Thereafter, 6 mm mycelium of F. oxysporum grown on PDA for 7 days was used to inoculate each plate. Four plates were inoculated per treatment. Plates were incubated at room temperature for 5 days. Mycelium diameter was measured after 5 days. Data was statistically analysed by analysis of variance (ANOVA) using SAS PROC GLM (2002) at P < 0.05. Differences between means were assessed using the least significance difference (LSD) test at P < 0.05.

RESULTS AND DISCUSSION

Performance of vegetative and chemical parameters as influenced by nitrogen fertilization and plant density

The effect of N fertilization and plant density on the vegetative growth of basil is shown in Table 2. N fertilization significantly (P < 0.05) affected the number of branches and leaves/plant, above-ground fresh biomass yield, leaf fresh biomass, but not plant height (Table 2). Generally, these parameters increased as N fertilization level increased. The highest biomass yield was attained at 120 kg/ha. Sifola and Barbieri (2006) also found N fertilisation up to 300 kg/ha increased above-ground biomass, leaf fresh biomass but not plant height. Density had a significant effect on aboveground biomass and fresh leaf biomass but no significant effect on all other parameters measured (Table 2). The above-ground biomass also increased significantly with higher plant density. The highest biomass yield (47.6 t/ha) was recorded with a density of 25,000 plants/ha. This indicates that an increase in plant density led to an increase in biomass yield. Spacing significantly affected density and yield-related parameters in different medicinal and aromatic

 Table 2 Effect of nitrogen fertilization and plant population of the vegetative character, biomass yield and oil content of basil.

Treatment Plant heigh (cm)		No. of branches	No. of leaves	Above- ground biomass yield (t/ha)	Fresh leaves biomass yield (t/ha)	
Nitrogen (t/l	na)					
0	60.3	19.3	314.89	25.73	87.78	
60	60.8	21.2	322.67	32.86	110.73	
120	57.6	20.5	346.33	40.09	122.63	
LSD (5%)	NS	1.31	111.67	4.70	13.8	
Population (plants/ha)					
6,250	58.81	20.11	368.33	19.49	139.29	
12,500	59.26	19.56	363.44	31.58	104.18	
25,000	60.63	21.2	252.11	47.61	177.7	
LSD (5%)	NS	1.31	111.67	4.70	13.8	
$\mathbf{P} \times \mathbf{N}$	NS	NS	NS	***	***	

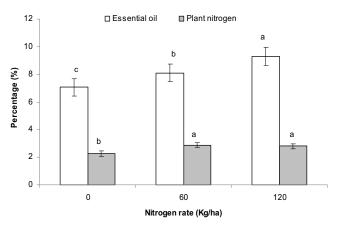


Fig. 1 Effects of nitrogen fertilization on the essential oil and plant nitrogen contents of basil. Means of the same parameter followed by the same letters are not significantly different (P < 0.05) using DMRT. n = 9

plants: Japanese mint (Solomon and Beemnet 2011), peppermint (Beemnet et al. 2011), artemisia (Zewdinesh 2009), mott elephant grass (Yasin et al. 2003) and thyme (Al-Ramamneh 2009). The results of these studies show the significance of identifying optimum requirements of N fertilization and spacing (syn. density) for aromatic plants in different parts of the world before initiating commercial economic production. The percentage EO content and plant N increased as N fertilization increased (Fig. 1). The increase in leaf N content with increased fertilization also suggests an improvement in the mineral content of fertilized plants compared to unfertilized ones. The increase in EO yield due to N fertilization depended not only on an increase in leaf biomass, but also on an increase in leaf EO concentration, presumably indicating enhanced oil biosynthesis (Sangwan et al. 2001). N application generally increases EO yield in aromatic plants by enhancing the amount of biomass yield per unit land area, leaf area development and photosynthetic rate (Ram et al. 1995; Meneghini et al. 1998; Rao 2001; Sangwan et al. 2001). Higher photosynthetic rates occur in crops when the relative investment of leaf N to chlorophyll (Chl/N) had been increased by N fertilization (Mae 1997; Ranjith and Meinzer 1997). Density on the other hand had no significant effect on the EO content of basil but higher densities of 12,500 and 25,000 plants/ha had significantly higher plant N (Fig. 2). This result is in agreement with previous reports of Beemnet et al. (2011) for peppermint and Sanini et al. (2002) for Japanese mint. Density \times N interactions were significant for biomass yield, fresh leaf yield, percentage oil content and plant N. These results suggest the enhancement of yield and EO content with N fertilization. These results also indicate that N fertilization and plant density play a large role in the cultivation of basil. Therefore, some of the major economical traits of basil, such as leaf and EO yield, can be im-

Table 3 Effect of basil essential oil on the egg hatch of Meloidogyne incognita

Days (% egg hatch)										
Treatment	1	2	3	4	5	6	7	8	9	10
Water control	2.5	11.5	21	34.5	42	44	49.5	61	76.5	81
Ethanol control	0	1	7.5	13	18	20.5	22.5	26.5	33.3	40
10%	0	0	0	0	0	0	0	0	0	0
20%	0	0	0	0	0	0	0	0	0	0
40%	0	0	0	0	0	0	0	0	0	0
SE	0	0.86	1.28	0.72	0.64	0.82	0.63	1.08	0.86	0.93

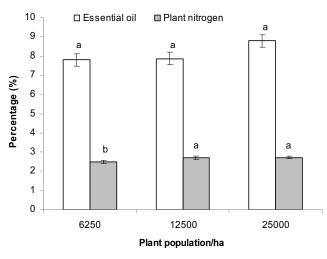


Fig. 2 Effects of plant population on essential oil and plant nitrogen of basil. Means of the same parameter followed by the same letters are not significantly different (P < 0.05) using DMRT. n = 9

proved through proper manipulation of N application and plant density.

The EO of basil inhibited the hatching of *M. incognita* eggs (Table 3). No eggs hatched at all concentrations tested. However, eggs hatched were recorded in the two controls with ordinary water recording higher % egg hatching than the ethanol suspension control. Sangwan et al. (1990) in their review reported that basil EO has nematicidal activity. Plant EOs and their constituents have been suggested as alternative sources for nematode control (Isman 2000; Chitwood 2002). Various compounds, including alcohols, aldehydes, fatty acid derivatives, terpenoids and phenolics exist in these EOs and jointly or independently they contribute to nematicidal activity (Chitwood 2002). The effect of basil EO on the growth of F. oxysporum is shown in Fig 3: 24 h after plating, plates with EO recorded significantly lower mycelium growth; least growth (0.1 mm) was recorded with plates containing 40% (v/v) EO. Control plates impregnated with only water had the highest mycelium growth (1.4 mm). This observation occurred throughout the study period up

until 120 h. Generally, an increase in EO percentage resulted in a significant reduction in mycelium growth. These inhibition effects depend on the qualitative and quantitative composition of EOs. Reuveni *et al.* (1984) studied the fungistatic activity of EOs from *Ocimum basilicum* chemotypes against *F. oxysporum f. sp. vasinfectum* and *Rhizopus nigricans.* The antifungal activity of basil EO was determined mainly by the percentage of the main components: cineol, linalool, methylchavicol and eugenol. Dube *et al.* (1989) also investigated the antifungal activity of basil EO, with the ability of killing aflatoxin-producing strains of *Aspergillus flavus* and *Aspergillus parasiticus.* The nematicidal and antifungal potential of basil EO has been demonstrated.

ACKNOWLEDGEMENTS

The authors are grateful to the Management of National Horticultural Research Institute Nigeria, for providing funds for the study. The authors also thank Dr. Jaime A. Teixeira da Silva for significant improvements to grammar.

REFERENCES

- Al-Ramamneh EA (2009) Plant growth strategies of *Thymus vulgaris* L. in response to population density. *Industrial Crops and Products* 19, 231-236
- Basker D, Putievsky E (1978) Seasonal variation in the yields of herb and essential oil in some Labiatae species. *Journal of Horticulture Science* 53, 179-183
- Beemnet MK, Teixeira da Silva JA, Solomon AM (2011) Agronomic characters, yield and essential oil yield of peppermint (*Mentha piperiata* L.) as influenced by harvesting age and row spacing. *Medicinal and Aromatic Plant Science and Biotechnology* 5 (1), 49-53
- Bozin B, Mimica-Dukic N, Simin N, Anackov G (2006) Characterization of the volatile composition of essential oils of some Lamiaceae spices and the antimicrobial and antioxidant activities of the entire oils. *Journal of Agricultural Food Chemistry* 54 (5), 1822-1828
- Chalchat J, Ozcan MM (2008) Comparative essential oil composition of flowers, leaves and stems of basil (Ocimum basilicum L.) used as herb. Food Chemistry 110 (2), 501-503
- Chang X, Alderson PG, Wright CJ (2009) Variation in the essential oils in different leaves of basil (Ocimum basilicum L.) at daytime. The Open Horticulture Journal 2, 13-16
- Chiang LC, Ng LT, Cheng PW, Chiang W, Lin CC (2005) Antiviral activities of extracts and selected pure constituents of *Ocimum basilicum*. *Clinical and*

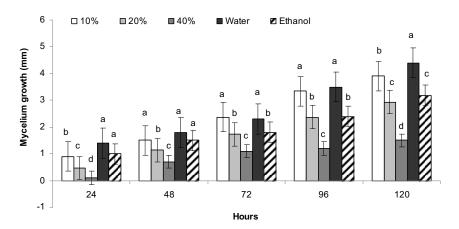


Fig. 3 Effect of basil essential oil on the mycelium growth of *Fusarium oxysporum*. Treatment means followed by the same letters are not significantly different (P < 0.05) using DMRT. n = 4

Experimental Pharmacological and Physiology 32 (10), 811-816

- Chitwood DJ (2002) Phytochemical based strategies for nematode control. Annual Review of Phytopathology 40, 221-249
- de Almeida I, Alviano DS, Vieira DP (2007) Antigiardial activity of Ocimum basilicum essential oil. Parasitology Research 101 (2), 443-500
- Dube S, Upadhyay PD, Tripathi SC (1989) Antifungal, physicochemical and insect-repelling activity of essential oils of Ocimum basilicum. Canadian Journal of Botany 67, 2085-2087
- Guenther E (1972) The Essential Oils: History-Origin in Plants Production Analysis (Vol 1), Robert E. Kriger Publishing Co., Malabar, Florida, 427 pp
- Hamid AA, Aiyelaagbe OO, Usman LA (2011) Essential oils: Its medicinal and pharmacological uses. *International Journal of Current Research* 3 (2), 86-98
- Hanif MA, Al-Maskari MY, Al-Maskari A, Al-Shikaili A, Al-Maskari AY, Al-Sabahi JN (2011) Essential oil composition, antimicrobial and antioxidant activities of unexplored Omani basil. *Journal of Medicinal Plants Re*search 5 (5), 751-757
- Isman MB (2000) Plant essential oils for pest and disease management. Crop Protection 19, 603-608
- Kimankara E, Holadova K, Hajslova J, Cajka T, Poustka J, Koudela M (2008) Aroma profiles of five basil (*Ocimum basilicum* L.) cultivars grown under conventional and organic conditions. *Food Chemistry* 107 (1), 464-472
- Koba K, Poutoulli, Raynaud C, Chaumont J, Komla S (2009) Chemical composition and antimicrobial properties of different basil essential oil chemotypes from Togo. *Bangladesh Journal of Pharmacology* 4 (1), 1-8
- Lopez MD, Jordan MJ, Pascual-Villalobos MJ (2008) Toxic compounds in essential oils of coriander, caraway and basil active against stored rice pests. *Journal of Stored Products Research* 44 (3), 273-278

Mae T (1997) Physiological nitrogen use efficiency in rice: Nitrogen utilization, photosynthesis, and yield potential. *Plant and Soil* 196, 201-210

- Manosroi J, Dhumtanom P, Manosroi A (2006). Anti-proliferative activity of essential oil extracted from Thai medicinal plants on KB and P388 cell lines. *Cancer Letters* 235 (1), 114-120
- Meneghini A, Pocceschi N, Venanzi G, Tomaselli Palladini B (1998) Effect of nitrogen fertilization on photosynthetic rate, nitrogenous metabolites and βasarone accumulation in triploid Acorus calamus L. leaves. Flavour and Fragrance Journal 13, 319-323
- Olcay A, Emine B (2004) The effect of nitrogen fertilization and different plant densities on some agronomic and technologic characteristics of *Ocimum basilicum* L (basil). *Journal of Agronomy* **3 (4)**, 255-262
- Ram M, Ram D, Singh S (1995) Irrigation and nitrogen requirements of Ber-

gamot mint on a sandy loam soil under sub-tropical conditions. *Agricultural Water Management* **27**, 45-54

- Ranjith SA, Meinzer FC (1997) Physiological correlates of variation in nitrogen-use efficiency in two contrasting sugarcane cultivars. Crop Science 37, 818-825
- Rao BRR (2001) Biomass and essential oil yields of rainfed palmarosa (*Cymbopogon martinii* (Roxb) wats var. *motia* Burk) supplied with different levels of organic manure and fertilizer nitrogen in semi-arid tropical climate. *Indian Crop Production Journal* 14, 171-178
- Reuveni R, Fleischer A, Putievsky E (1984) Fungistatic activity of essential oils from *Ocimum basilicum* chemotypes. *Phytopathology* **110**, 20-22
- Sangwan NS, Farooqi AHA, Shabih F, Sangwan RS (2001) Regulation of essential oil production in plants. *Plant Growth Regulation* 34, 3-21
- Sanini SS, Kaur J, Gill BS (2002) Effect of planting method and row spacing on the growth and development of Japanese mint (*Mentha arvensis* L.). *Indian Perfumer* 46 (4), 361-364
- SAS (Statistical Analysis System) (2002) SAS/STAT. Guide Version 9. SAS, Institute Inc. Raleigh, North Carolina, USA
- Sifola MI, Barberi G (2006) Growth, yield and essential oil content of three cultivars of bail grown under different levels of nitrogen in the field. *Scientia Horticulturae* **108** (4), 408-413
- Solomon A, Beemnet M (2011) Row spacing and harvesting age affect agronomic characteristics and essential oil yield of Japanese mint (*Mentha arvensis* L.). *Medicinal and Aromatic Plant Science and Biotechnology* 5 (1), 74-76
- Soran ML, Cobzac SC, Varodi C, Lung I, Surducan E, Surdican V (2009) The extraction and chromatographic determinants of the essential oils from *Ocimum basilicum* L. by different techniques. *Journal of Physics* **182**, 1-6
- Tanovic B, Milijasevic S, Obradovic A (2007) In vitro effect of plant essential oils on growth of some soil-borne pathogens. Acta Horticulturae 729, 467-470
- Trudgill DC, Blok VC (2001) Apimictic, polyphagus root knot nematode exceptionally successful and damaging biotrophic root pathogens. *Annual Review of Phytopathology* 39, 53-77
- Yasin M, Malik MA, Nazir MS (2003) Plant spacing and nitrogen management effect on forage yield of mott elephant grass. *Journal of Agronomy* 2 (1), 13-19
- Zewdinesh D (2009) Effects of planting density and harvesting age on leaf, essential oil and artemisinin yield of artemisia (Artemisia annua L.) at Wondo Genet, Southern Ethiopia, MSc thesis, Department of Horticulture, Awassa University, Hawassa, 96 pp